

Determinants of Effective Kaizen Implementation The Case of Kadisco Paints and Adhesive Share Company

By Esubalew Kelkay Assaye

Advisor:

Solomon Markos (PhD)

December, 2016 Addis Ababa, Ethiopia

ST. MARY'S UNIVERSITY SCHOOL OF GRADUATE STUDIES

Determinants of Effective Kaizen Implementation The Case of Kadisco Paints and Adhesive Share Company

A THESIS SUBMMITTED TO ST. MARY'S UNIVERSITY, SCHOOL OF GRADUATE STUDIES IN PARTIAL FULLFILMENT OF THE REQUIREMENTS FOR THE AWARD OF THE DEGREE OF MASTER OF BUSINESS ADMINISTRATION

December, 2016 Addis Ababa, Ethiopia

ST. MARY'S UNIVERSITY SCHOOL OF GRADUATE STUDIES

Determinants of Effective Kaizen Implementation The Case of Kadisco Paints and Adhesive Share Company

By

Esubalew Kelkay Assaye

APPROVED BY BOARD OF EXAMINERS

Dean, School of Business Temesgen Belayneh (PhD)Signature			
Advisor	Solomon Markos	(PhD) Signature	
External Examiner	Mesfin Workneh	(PhD) Signature	
Internal Examiner Tem	esgen Belayneh (Phl	D) Signature	

DECLARATION

I hereby declare that the work which is being pres	ented in this thesis entitled, "Determinants of Effective
Kaizen Implementation the Case of Kadisco Paints a	nd Adhesive Share Company" is original work of my
own, has not been presented for a degree of any o	ther university and all the resource of materials used
for this thesis have been duly acknowledged.	
Esubalew Kelkay Assaye	Date
This is to certify that the above declaration made knowledge.	by the candidate is correct to the best of my
Solomon Markos (PhD)	Date
(Advisor)	

DEDICATION

This research paper is dedicated to my mother late Mum **Zewditu Assaye** for her being the reason of my coming to this world and getting this level, Mum you are the rock of my life and hero. Mum I will never put out of my mind.

Good is never good enough, kaizen is a never ending Journey to excellence.

"どうもありがとう" DOMO ARIGATO!!!!

Thanks a lot

ACKNOWLEDGEMENT

In the beginning I am forever indebted to the Almighty God and His mother for granting me the ability to successfully complete this study and throughout my life.

I would like to begin my acknowledgements by thanking my advisors, Solomon Markos (PhD) Your expertise and constructive critiques & challenged me to think deeply and to develop invaluable research skills.

I would like to express my sincere and heartfelt gratitude to my special right arm Awoke Abebaw without whose pertinent support of moral and fruit full idea the research would not succeed.

I also extend my sincere and thanks to my deepest love and appreciation to my beloved family my wife W/ro. Yezbalem fanta and my children Amanuel Esubalew and Mariamawit Esubalew for their supports and encouragement throughout my study directly or in directly.

I also thank individuals who have contributions on my study. Particularly, Ato Zelalem Amare thank you for your assistance and providing transport facility, I thank you both Ato Alemu Gelta and Ato Daniel Shgutie from kadisco paint and adhesive share company Management members for your assistance and providing of your company over all appropriateness for kaizen implementation information.

I would like to express my gratitude to all of you. And my colleague Bisrat Mengash and Aregahagn sisay yours assisted never ever forgotten. Finally my thank you goes to those who supported me in many ways for the success of this study but your name is not mentioned here, all of will remain in my heart always. Thank you very much.

.

Table Contents

ACKN	NOWLEDGEMENT	vi
List o	of Tables	ix
List o	of Figures:	x
Acror	nyms	xi
Abstr	ract	xii
СНАР	PTER ONE	1
1.	INTRODUCTION	1
1.1.	Background of the Study	1
1.2.	Statement of the Problem	3
1.3.	Basic Research questions	5
1.4.	Objectives of the Study	6
1.4.1.	. General Objective	6
1.4.2.	. Specific Objectives	6
1.5.	Significance of the Study	6
1.6. S	Scope of the Study	7
1.7. L	Limitation of the Study	7
СНАР	PTER TWO	8
2.	REVIEW OF RELATED LITERATURE	8
2.1	Definition of Kaizen and major concepts	8
2.2. K	Kaizen Principles	10
2.3. K	Kaizen and Management	11
2.4 Tl	he System, Technique and Implementation of Kaizen Family	12
2.4.1	Total Quality Management (TQM)	
2.4.2	Implementation of TQM and Kaizen	14
2.4.3	The Just- In-Time Production System	14
2.4.4	ORGANISATION DEVELOPMENT	15
2.4.5	Kaizen Method	15
2.4.6	Kaizen/TQM Vs BPR	16
2.4.7	BUSINESS PROCESS RE-NGINEERING	18

2.4.8	B COMPARATIVE ANALYSIS	19
2.5.	Determinants of effective kaizen implementation	20
2.5.1	L. Top Management Factor	20
2.5.2	2. Program Coordination Factors	24
2.5.3	3. Methodology and Tools Factor	25
2.5.4	Perception of employee's factors	25
2.5.4	1 Conceptual framework	32
CHA	PTER THREE	34
3.	RESEARCH METHODOLOGY	34
3.1.	Research Design	34
3.2.	Data Sources	34
3.3.	Data Collection Instruments	34
3.4.	Reliability and Validity	35
3.5.	Variables in Research	35
3.5.1	I. Dependent variable:	36
3.5.2	2. Independent Variables	36
3.6.	Research Population and Sampling Techniques	36
3.7.	Data Analysis	37
3.8.	Ethical Considerations	38
CHA	PTER FOUR	39
4.	DATA PESENTATION ANALYSIS AND DISCUSSION	39
4.1.	Demographic Characteristics of Respondents	40
4.2.	Descriptive Analysis	41
4.3.	Factors affecting Effective kaizen implementation	43
_4.3	.2 Multiple Regression Analysis of determinants of Effective kaizen implementation	46
CHA	PTER FIVE	50
5.	Summary, Conclusion and Recommendations	50
5.1	Summary of Major Findings	51
5.2.	Conclusions	52
5.3.	Recommendations	52
REFE	RENCES	54
Арре	endix-A	59
Арре	endix B: Questionnaires (English)	60
Appe	endix C: Questionnaires (Amharic)	66

List of Tab	oles:	Page No
Table 2.1	Kaizen versus BPR.	17
Table 2.2	Comparison between OD, TQM and BPR	19
Table 3.1	Pretest results on internal consistency of items.	35
Table 4.1	Demographic characteristics of the respondents.	41
Table 4.2	Descriptive statistics of Relationship of independent variables	43
Table 4.3	Interpretations of strength of correlation coefficient	44
Table 4.4	Bivariate correlation analysis of factors affecting effectiveness	45
Table 4.5	Model Summary for Multiple Linear Regressions.	47
Table 4.6	Analysis of variance (ANOVA)	47
Table 4.7	multiple linear regression analysis for factors	49

ist of Figures:	Page No
Figure 2.1 Japans perceptions of job functions	11
Figure 2.2 Improvement broken down in to innovation and kaizen	12
Figure 2.3 The plan-do-check-act (PDCA) cycle)	27
Figure 2.4 the standardize do-check-act (SDCA) cycle	28

Acronyms

JMS: Japanese Management System

JICA: Japanese International Cooperation Agency

TQC: Total Quality Control

QCC: Quality Control Circle

QC: Quality Circle

TQM: Total Quality Management

CI: Continuous Improvement

JIT: Just In Time

R&R: Reward and recognition

PDCA: Plan-Do-Check and Action

BPR: Business Process Reengineering

SPSS: Statistical Package for Social Science

5S: Sort, Set in order, Shine, Standardize, Sustain

DF: Degree of Freedom

VIF: Variance Inflation Factor

Tole. Tolerance

EKI effective implementation of kaizen

TMF Top management factor

MTF Methodologies or tools factor

PCF Program coordination factor

PEKI Perception towards effectiveness kaizen implementation

Abstract

Kaizen has become global activity spread to multi companies and their employees including manufacturing sector. It is a continuous development in quality of products or services, continuous improvement in productivity, cost/waste reduction, better safety and employee's satisfaction. However proliferation of kaizen in Africa is still very small due to the limited number of players who bring in the practice. Thus, this research examined the determinants for effectiveness of kaizen implementation in Kadisco Paints and Adhesive Share Company. To achieve the aim of this study, data was collected through questionnaire from a sample of 117 employees of the company selected using simple random sampling method. The study employed the statistical methods mean, standard deviation, correlation, and multiple regression analysis to analyze the data. The regression results showed all independent factors significantly explain 82% of the variations in effectiveness of kaizen implementation in Kadisco Paints and Adhesive Share Company. It was found that top management, methodological or tools and perception towards kaizen implementation factors were found to be the determinants for effectiveness of kaizen implementation in Kadisco Paints and Adhesive Share Company with p-value <0.01. The study also confirmed that top management factor was the most important factor with the beta value 0.396 to have positive effect on effectiveness of kaizen implementation, followed by perception towards kaizen implementation factor with the beta value 0.336. Therefore, the study concluded that that top management, methodologies or tools and perception towards kaizen implementation factors have positive and significant effect on for effectiveness of kaizen implementation. Thus, result show the company shall revise all top management commitment and performance, methodologies or tools and perception of employees towards kaizen implementation for effectiveness of kaizen implementation.

Keywords: Kaizen, Top management, Methodologies or tools, program coordination, multiple regressions.

1. INTRODUCTION

1.1. Background of the Study

Around 1950s and 60s, Japan developed the foundation for a Japanese management system. The originally American technique which was adopted and adjusted became a Japanese Management System (JMS) better known as Kaizen, which have helped Japan to lift up productivity and overcome economic difficulties after world war two (Becker & snow,1997). Kaizen is defined as continuous improvement involving employees in all level of organization (Imai, 1986). The three characteristics of the kaizen system generally requirements are: Continuous, nature that is a never-ending journey for quality and efficiency; usually incremental in nature, always improving instead of reorganizing or reinstalling; Participative, requiring workforce involvement and intelligence (Burnet & New, 2003).

In the 1970s, as the kaizen management system revealed potential for never ending effort for improvement in production value, it defused its new management system throughout Japanese companies. With the globalization of Japanese business in the 1980s Kaizen became a global activity. Kaizen was originally developed in Toyota and spread among other Japanese manufacturer as they gained fame in the international market for higher quality products (Imai, 1986). That is, as Japanes multinational manufacturing companies expanded abroad. They tried to duplicate the quality management methods with their new factories. When Japanese firm endeavored to increase local procurement of intermediate inputs, local suppliers were requested to confirm Japanese quality standards.

Thus Japanese companies often assisted their local partners in learning the Kaizen philosophy and practices. Based on its competitive success in the 1990s in its aid package to support growth for these countries coming late to industrialization, Japan included kaizen as an additional means for enhancing their human potential and industrial enterprise capability (Becker & snow, 1997).

Kaizen has become global activity spread by multi companies and their employees. It has become a popular not only in the manufacturing sector but also in the service sector. However proliferation of Kaizen in Africa is still very small due to the limited number of players who bring in the practice. The First country in Africa which adopts kaizen is Tunisia it has been

practicing the system since august, 2006 and Egypt also adopted October 2007 by the full assistance of JICA (GRIP Development Forum, 2009).

The Ethiopian Kaizen Institute (2012:36&39) defines Kaizen as follows: Kaizen is "continuous improvement". It use using common sense and is both a rigorous, scientific method using statistical quality control and an adaptive framework of organizational values and belief that keep workers and management focused on Zero defects. It is a philosophy of never being satisfied with what was accomplished last week or last year. The business lessen of 1980 was that Japanese firms, in their quest for global competitiveness, demonstrated a greater commitment to the philosophy of continuous improvement than western companies did. As Kaizen is a collective term of productivity improvement, creative idea and innovation is expected from entire workers by following a bottom- up management; it has a procedure and problem solving mechanism suggestion system.

As part of Ethiopian modernization program, the government is looking for various options that would improve the management of both public and private sector enterprises. The government has been supporting private and public sector enterprises to adopt internationally approved management philosophies. In addition the government of Ethiopia is by now lured by the process and product quality enhancement of countries as a result of their implementation of kaizen. Hence the government of Ethiopia decided to adopt kaizen and its claims that this management philosophy will also help the country in achieving the vision (EKI, 2011).

Prior to introduction of kaizen in Ethiopia, the Ethiopian government discussed with JICA about kaizen and on its success in Africa particularly its success in Tunisia. Eventually JICA agreed to carry out a pilot project on 30 companies in Ethiopia since 2009 (EKI, 2011). The introduction of kaizen as a management tool in Ethiopia has been launched with the assistance of JICA in response to the request of the government of Ethiopia to the government of Japan for kaizen technology transfer to Ethiopia. The kaizen project was officially launched with the first National Kaizen Seminar in the presence of high level officials from both sides. With the project pilot companies, kaizen is selected as one of management tools to improve and enhance managerial capability to implement Growth and Transformation Plan (GRIPS, 2011).

Asayehgn (2013) further argues that, the Ethiopian manufacturers are currently at a drawback about getting human capital and asset. As the manufacturing sector contributing less than 5.0 percent to the Gross Domestic Product (GDP) due to lack of highly skilled human resources,

they are applying different managerial tools within a single organization which, in turn, highlight a technological gap. Thus, kaizen implementation in private firm and in the context of the Ethiopian Government show that there is a paradox and, therefore, seems strange. There is no conclusive empirical evidence which clearly show whether or not the kaizen implementations in different contexts have brought about positive outcomes. Like all organizations Kadisco Paints and Adhesive Share Company also face with various challenges due to turbulent environment. To curve down these challenges and to achieve its organizational objective the company adopted Kaizen since 2012. A better understanding of kaizen implementation and the factors that influence its implementation could help to better manage the kaizen implementation and reduce the likelihood of kaizen implementation failures in the industry. Thus the main aim of this study was to investigate the determinants of effective implementation of kaizen in the Kadisco Paints and Adhesive Share Company.

1.2. Statement of the Problem

Kaizen is a never-ending journey to excellence and it continuously improved productivity, improved quality, better safety, lower costs, and greater customer and employee satisfaction (Imai, 1986). Given that kaizen is a vital approach to cost effectiveness, improving productivity and quality of products or services, better safety, greater customer and employee's satisfaction measuring its effectiveness requires investigation in the organization through formal research and helps to correct problems observed in the company.

Despite several benefits obtainable from kaizen, difficulties in the implementation of kaizen are also widely reported in Brunet (2003) and (Imai 1997). Furthermore, due to their origin in Japanese organizations, and their prevalence in Japanese context, applicability of kaizen to countries with different cultures and different management styles still remains to be understood. This problem is further highlighted in the context of internationalization of Japanese companies and the increasing popularity of kaizen. As kaizen is implemented by many companies, need rises for better understanding of kaizen process and the factors that are critical to kaizen implementation.

To implement Kaizen successfully in any organization, it needs top management commitment, performance measurement, communication of results, recognition and rewards, good training

program, good deployment, good program coordination and methodology or tools. Hence, failure to carry out these activities and put an organization structure in place, leads to the collapse of the implementation of kaizen (Fermento et.al, 2013; Farris, 2006; Hirata, 2001). According to Farris (2006), top management commitment, performance measurement, communication of results, recognition & rewards and training are grouped under top management factor and the others are program coordination factor and methodologies or tools factor. The continuous implementation of kaizen improvement program is expected to yield increased benefits. However, studies done on companies have revealed that the majority of the companies drop the program after the second year of their inauguration (American Quality Digest/AQD, cited in Tangwa, I., & Gilbert, N., 2008).

The manufacturing sector in Ethiopia is least developed in many aspects, including volume of production, quality of products, technology status, labor skill, export capacity, etc. The contribution of industry, particularly manufacturing, to the overall national income of the country is lowest in the world. Moreover, throughout the decade its share remained stagnant or declining. Thus, the manufacturing sector in Ethiopia is the least developed even by African standard.

The pilot project conducted on 30 companies proved the transferability of kaizen to Ethiopian context. Kaizen has been found suitable to the economic and social development policy and strategy of Ethiopia. As a result, Ethiopian Kaizen Institute (EKI) was established in 2011 by the Council of Ministers Regulation No.256/2011with objective of carrying out a broad based activity of ongoing quality and productivity improvement and thereby enhancing expansion of competitive organization and industries (EKI, 2011).

Many manufacturing companies are plagued by problems like high quality rejects, high inventories, long lead time of production, high costs of production, and inability to cope with customer orders. Given these problems and appreciating that kaizen, the manufacturing process used in Japan, has revolutionized the way enterprises deliver products to their customers, retain market share, and satisfy their domestic market and expand into the international market, Kadisco Paints and Adhesive S.C are attempting to develop the habits of kaizen to focus on a customer-driven strategy to improve productivity and the quality of products and services by continuously amassing marginal improvements over time.

Even though the adoption of kaizen project was vital to the manufacturing sector of Ethiopia, a lot of factors need to be studied and considered in the project design phase before directly going into implementation of kaizen. The implementation of kaizen is new to the Ethiopian manufacturing sector including Kadisco Paints and Adhesive Share Company and it is not possible to predict what would happen when executing the project. As far as organizations use kaizen program as change efforts and having a purpose of quality improvement, augmenting productivity, cost effectiveness of products or services, better safety to employees, increase customers and employees satisfaction, its outcome become immense. Kadisco expanded its distribution activities to the manufacturing of Adhesives with a projection to begin in the sector of coatings. After technological tie-ups and support with several large international corporations, for both the product developments and raw material supply, Kadisco continued to be at the forefront in the Ethiopian market, for further expansion of its industry through foreign partnerships.

To continue being competent in the country and for further improvement, the company has implemented kaizen. But due to the fact that the concept of kaizen is new and negative perception of employees there are challenges in implementation of kaizen in the company. The challenges that the company faced during implementation are that the working culture was not conducive to support kaizen philosophy and the factory layout is not appropriately rearranged before kaizen implementation as well as the working environment kaizen needs clean and simple production process. In addition at the starting time of kaizen implementation there were no enough supporting materials and there were no sharing experiences in other similar companies. Moreover, as the philosophy is new in nationwide, the company employees had communication gap (language barrier) and lack of data and supporting information to assist kaizen practice.

So, this study focuses to identify the determinants of effective implementation of kaizen and to suggest suitable measures for improving the existing conditions in Kadisco Paints and Adhesive Share Company as a case study.

1.3. Basic Research questions

The study addressed the following research questions:

- ✓ What is the perception of employees towards effectiveness of kaizen implementation in Kadisco Paints and Adhesive Share Company?
- ✓ What is the effect of top management factor on effectiveness of kaizen implementation of in Kadisco Paints and Adhesive Share Company?
- ✓ How do program coordination factors affect the successful implementation of kaizen in Kadisco Paints and Adhesive Share Company?
- ✓ To what extent do methodology or tool factors affect effective implementation of Kaizen in Kadisco Paints and Adhesive Share Company?

1.4. Objectives of the Study

1.4.1. General Objective

The main objective of this research is to investigate the determinants for effectiveness of kaizen implementation in Kadisco Paints and Adhesive Share Company.

1.4.2. Specific Objectives

The specific objectives of this study are:

- > To measure the perception of employees on effectiveness of Kaizen implementation
- > To examine the top management factor influencing in effective implementation of Kaizen in Kadisco Paints and Adhesive Share Company.
- > To investigate program coordination factors affecting the successful implementation of kaizen in Kadisco Paints and Adhesive Share Company.
- ➤ To examine methodology or tool factors affecting effective implementation of Kaizen in Kadisco Paints and Adhesive Share Company.

1.5. Significance of the Study

The research outcome would be an important input to the Kadisco Paints and Adhesive Share Company to make the necessary adjustment and improvement based on the recommendation of the study. The research would open the door for other researchers who want to study further on this area or other similar issues.

1.6. Scope of the Study

The study covered a section of the determinants of effective kaizen implementations in Kadisco paint & adhesive company. Only the four factors which are- top management factors, perception of employees factors, program coordination factors and methodologies or tools factors were considered.

1.7. Limitation of the Study

Some of the limitations that the researcher faced in carrying out the research are listed as follows:

- The result and recommendations of this research will be based on the findings from a case study and theoretical literature; therefore the finding of this study would be more empirically relevant to Kadisco paint & adhesive company.
- ♣ The research paper did not cover all the necessary factors that have to be covered like education level of workers.

.

CHAPTER TWO

2. REVIEW OF RELATED LITERATURE

2.1 Definition of Kaizen and major concepts

Manufacturing practices have been adapted into new principles to maintain the competitiveness within global industry. These new principles include Kaizen, just-in-time, lean thinking, six sigma, total quality management, and process improvement. The main target for using these new techniques is better meet customer needs by eliminating practices that do not add product value. Kaizen is the Japanese term ("Kai" meaning "change" and "Zen" meaning "good") used to define continuous improvement (Palmer, 2001). According to Terziovski and Sohal (2000, p. 540), "Kaizen means ongoing improvement involving everyone, including both managers and workers" with the underlying principle of serving customer needs.

The authors cite improvements in product quality, cost, and delivery as main outcomes of Kaizen implementation. Palmer (2001) cites Kaizen implementation as a way to maintain low cost and less inventory, as well as a practice to reduce waste in processes and obtain continuous change in systems when compared to lean implementation. Unlike other traditional methods, Kaizen is a determined technique to achieve quality, functionality, and prices to sustain product competitiveness (Modarress, Ansari, and Lockwood, 2005). Kaizen also distinguishes itself from other continuous improvement practices by allowing for team members to implement changes and see the effects of their efforts (Farris et al., 2008), as well as encouraging active participation of company workers in industrial engineering and job design (Wood, 1989).

The implementation of Kaizen methods and activities is sometimes referred to as a "Kaizen event" (Doolen et al., 2007). Figure 1 provides an illustration of someof the key features of Kaizen. Kaizen refers to improvement of both process and people. In fact effective Kaizen practice aims at improving all aspect of the organization all the time. Good is never good enough; Kaizen is a never- ending journey to excellence. Kaizen means making change for the better on a continual, never ending basis. Kaizen can change the way of thinking of your

people and the culture and make a difference (Imai, 1986).

Kaizen means improvement, continuous improvement involving everyone in the organization from top management, to managers then to supervisors, and to workers. In Japan, the concept of kaizen is so deeply engrained in the minds of both managers and workers that they often do not even realize. They are thinking kaizen as a customer – driven strategy for improvement. This philosophy assumes that "our way of life- be it our working life, our social life or our home life-deserves to be constantly improved (Imai, 1986). Kaizen means continuous improvement of productivity and quality, based on a participatory process involving the entire workforce. With no requirement for huge investment, it is a low-cost approach to productivity and quality improvement.

Management must learn to implement certain basic concepts and systems in order to realize kaizen strategy:

- Kaizen and management
- Process versus result
- ❖ Following the plan-do-check-act (PDCA)/standardize-do-check-act (SDCA) Cycles
 - Putting quality first Speak with data.
 - ❖ The next process is the customer

Way of introduction, top management must put forth a very careful and very clear policy statement. It then must establish an implementation schedule and demonstrate leadership by practicing a kaizen procedure within its own ranks.

2.2. Kaizen Principles

The two key features of kaizen are incremental and involvement of the entire workforce in that process. The workforce needs to participate in producing small but frequent changes by making suggestions for improvement in both process and product. Beyond that, the logical structure of the concept of kaizen, the precise relationship among its tools, and concrete measures and sequences adopted on the factory floor, are difficult to pin down since there are many different schools of teaching that emphasize different aspects and tools of kaizen relative to others. Even among excellent companies, Toyota's way is different from Honda's way, and the Panasonic philosophy is quite distinct from Canon's (Imai, 1986).

According to Masaaki Imai (1986), who introduced kaizen to the international audience with his seminar book, Kaizen: "The Key to Japan's Competitive Success", kaizen is an umbrella concept for a large number of Japanese business practices. It could even be argued that, like Zen Buddhism, it is not just a management technique but a philosophy which instructs how a human should conduct his or her life. Kaizen focuses on the way people approach work. It shows how management and workers can change their mindset together to improve their productivity. There are many strategies for management success, kaizen is different since it helps focus in a very basic way on how people conduct their work (Imai, 1997).

These are:

- Customer orientation
- **❖** TQC (Total Quality Control)
- Robotics
- **❖** OC circus
- Suggestion system
- Automation
- Discipline in the work place
- Quality improvement
- Zero defect
- Productivity improvement

There are a large number of related and often overlapped components that belongs to the kaizen toolkit 5s, suggestion system, quality control circle (QCC) or Quality circle (QC), total quality control (TQC), Total quality management (TQM)), just in time (JIT) system and so on. Among these, 5s is generally considered to be the most basic step for improving quality and productivity (GRRIP Development forum, 2009).

2.3. Kaizen and Management

In the context of kaizen, management has two major functions: maintenance and improvement (see Figure 2.1). Maintenance refers to activities directed toward maintaining Current technological, managerial, and operating standards and upholding such standards through training and discipline. Under its maintenance function, management performs its assigned tasks so that everybody can follow standard operating procedures (SOPs). Improvement, meanwhile, refers to activities directed toward elevating current standards.

The Japanese view of management thus boils down to one precept: Maintain and improve standards. As Figure 2.2 Shows, improvement can be classified as either kaizen or innovation. Kaizen signifies small improvements as a result of ongoing efforts. Innovation involves a drastic improvement as a result of a large investment of resources in new technology or equipment. (Whenever money is a key factor, innovation is expensive.) Because of their fascination with innovation, Western managers tend to be impatient and overlook the long term benefits kaizen can bring to a company. Kaizen, on the other hand, emphasizes human efforts, morale, communication, training, teamwork, involvement, and self-discipline a commonsense, low cost approach to improvement.

Figure.2.1. Japanese perceptions of job functions

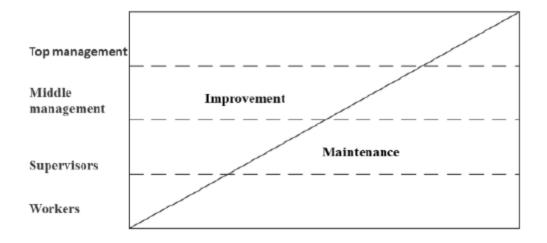
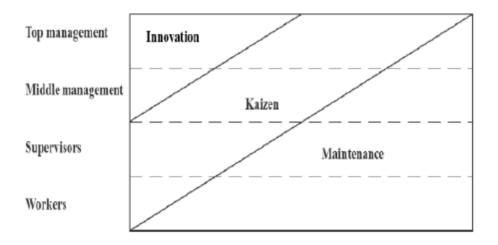


Figure .2.2. Improvement broken down into innovation and kaizen



Putting kaizen into practice

- Role of top management --- top management is responsible for establishing Kaizen as the overriding corporate strategy and communicating this commitment to all levels of the organization and allocating the resources necessary for Kaizen to work.
- Role of middle management --- responsible for implementing the Kaizen policies established by top management; establishing, maintaining and improving work standards; ensuring that employees receive the training necessary to understand and implement Kaizen, and ensuring that employees learn how to use problem solving and improvement tools.
- Role of supervisors --- responsible for applying the Kaizen approach in their functional roles; developing plans for carrying out the Kaizen approach at the functional level; improving communication at the workplace; maintaining morale; providing coaching for teamwork activities; soliciting Kaizen suggestions from employees and making Kaizen suggestions.
- Role of employees --- responsible for participating in Kaizen through teamwork activities, making Kaizen suggestions, engaging in continuous self-improvement activities, continually enhancing job skills through education and training, and continually broadening job skills through cross-functional training.

2.4 The System, Technique and Implementation of Kaizen Family

Indeed an integral part of Total Quality Management (TQM) is Kaizen therefore the term is reciprocally related. When an organization/company want to maintain a level of

quality that satisfy their customers at the appropriate time and price then that organization must follow some quality management techniques to fulfill those principles and planning. According to Imai (1986) the techniques associated with Kaizen included are, total quality control (TQC)/TQM, just in time (JIT), total productivity maintenance (TPM), five's' (5s), Benchmarking, skill gap analysis, six sigma the information about it found under TQM, Policy Deployment, a Suggestion System, Small-group activity, etc. For this research only use some of them than all organizational performance and effectiveness.

Under Organizational performance and effectiveness also it has, TQM/Kaizen, Six Sigma and BPR are the meager ones according to (Mullines, 2010). These are generally expressed in terms of a way of life for an organization as a whole, committed in total customer satisfaction through continues process of improvement or an application of radical change, and the Contribution and involvement of people. This topic also emphasize on explanation about the features of TQM and kaizen in detail

2.4.1 Total Quality Management (TQM)

One particular approach to improved organizational performance and effectiveness is the concept of the Japanese inspired total quality management (TQM). There are numerous definitions about TQM. These are generally expressed in terms of a way of life for an organization as a whole, committed to total customer satisfaction through a continuous process of improvement and the contribution and involvement of people according to (Mullines,2010) A major influence on the establishment and development of TQM was the work of Deming, who emphasized the importance of visionary leadership and the responsibility of top management for initiating change.

A mathematician by training, he was interested in statistical measurement of industrial processes and attempted to persuade the American manufacturing industry to improve quality, and to create constancy of purpose for improvement of products and service. Deming cited in, (Ibid), drew attention to the importance of pride in work and process control, and made constant reference to the importance of 'good management' including the human side of quality improvement and how employees should be treated, the successful organization should perform effectively with organizational matter on policy issues it is constantly seeking opportunities to improve the quality of its products and/or services and processes. The organization must also couple quality with a required level of productivity. The chartered management institute gives the following definition: (Ibid: 782.)

2.4.2 Implementation of TQM and Kaizen

If TQM is to be implemented successfully it must be seen as a total process involving all operations of the organization and the active participation including top management. It demands a supportive organizational culture and a programmer of management change. TQM Places emphasis on the involvement of people as the key to improved quality. It involves changes to the traditional structure with greater emphasis on natural work groups, multidiscipline working and team-based management. Attention must be given to effective education and training, empowerment and the motivation to take ownership of quality, and systems of communications at all levels of the organization. A related strategy to achieve a long-term aim, hence, management authors' and researchers agreed that the successor of TQM is the balanced scorecard. According to Drummond cited in, Ibid, puts forward an interesting debate on comparing the philosophies and ideas of Deming with Taylor's Scientific Management, and questions whether Deming's ideas are as radical as they seem. Drummond suggests: cited in (Mullins, 2010)

The theme Kaizen is integral part of a total quality approach is the Japanese concept of Kaizen, which literally means 'improvement' or is often interpreted as gradual progress or incremental change. Kaizen was introduced in several Japanese organizations after the Second World War and is particularly associated with Toyota. The approach analyses every part of a process down to the smallest detail; Sees how every part of the process can be improved; Looks at how employees' actions, equipment and materials can be improved; and Looks at ways of saving time and reducing waste it includes social life outside the working environment according to (Mullins, 2010).

2.4.3 The Just-In-Time Production System

Originating at Toyota Motor Company under the leadership of (Taiichi Ohno, 1988) the just-in-time (JIT) production system aims at eliminating non value-adding activities of all kinds and achieves a lean production system that is flexible enough to accommodate fluctuations in customer orders. Just—in—time principles are to produce only the units in the right quantities, at the right time, and with the right resources, Applicable. "This production system is supported by such concepts as take time (the time it takes to produce one unit) versus cycle time, one -piece flow, pull production, jidoka("automation"), U-shaped cells, and setup reduction" according to(Imai, 1986:9). To realize the ideal JIT production system, a series of kaizen activities must be carried out continuously to eliminate non-value- adding

work in Gemba. JIT dramatically reduces cost, delivers the product in time, and greatly enhances company profits.

2.4.4 ORGANISATION DEVELOPMENT

The origins of OD can be traced back to the 1940s when a team of researchers, led by Kurt Lewin, experimented with T-groups (Cummings & Worley 1997; French & Bell 1995). These were small, unstructured groups where the participants learnt various aspects of group behavior from their own experiences. The researchers who initially facilitated the T-groups discussed the processes and outcomes of the sessions amongst themselves at the conclusion of each session. Eventually the participants asked the researchers if they could be included in the review process. These review and feedback sessions were a rich learning resource for the participants (French & Bell 1995).

OD has moved on since this experimental phase. The term OD is now considered to be an umbrella term that includes many programmers and techniques for bringing about change (Burnes 1996). There is some contention as to which of these programmers and techniques come under the OD banner. However, it is commonly recognized that action research and process consultation are central to the philosophy and methodology of OD (Cummings & Worley 1997; French & Bell 1995).

OD incorporates a planned approach to change that aims to improve the performance of organizations through the people in them. It is important to note that not all change that occurs within organizations is planned. Many of the changes that occur are emergent — that is, they are unplanned, minor changes that occur during the natural course of doing business. While OD promotes a planned approach to organisational change, it is traditionally considered to be concerned with incremental change and orderly transitions rather than drastic and sudden changes (Dunphy & Stace 1988). While many authors would still argue that this is the case, others (such as Cummings & Worley 1997) would argue that transformational change is now considered to be under the OD banner

2.4.5 Kaizen Method

Kaizen methods for work process improvement that include making the improvements originated in the World War II Job Methods training program. It was developed by the Training within Industry (TWI) organization, a component of the U.S. War Manpower Commission during World War II. Kaizen methods that suggest improvements also originated

in the work TWI. As suggestion rather than action improvement programs, Imai points out that, "Less well known is the fact that the suggestion system was brought to Japan...by Training within Industry (TWI) (Imai, 1986:112).Huntzinger, (2002) also traces Kaizen back to the Training within Industry (TWI) program. TWI was established to maximize industrial productivity from 1940 through 1945.

One of the improvement tools it developed, tested, and disseminated was labeled. It taught supervisors the skill of improving work processes. This program's name was changed to "How to Improve Job Methods" (Production Board, 1945:191) and is most often referred to as Job Methods training. It taught supervisors how to uncover opportunities for improving work processes and implement improvements. It incorporated a job aid that reminded the person of the improvement process.

2.4.6 Kaizen/TQM Vs BPR

An integral part of a total quality approach is the Japanese concept of Kaizen, Business process Re- Engineering (BPR) and Total Quality Management (TQM) both are organizational performances and effectiveness it has also a debate between the two. Some commentators appear to suggest that TQM has been taken over by BPR although others argue that it can be seen as complementary to and/or a forerunner for BPR (Mullins, 2010).

Table 2.1: Kaizen versus BPR

FEATURE	KAIZEN/TQM	BPR

Management, culture a	It's Focused on demands timeliness (JIT) Kaizen	BPR is focused on expensive technology or	
innovation the	consistent to innovation all workers, skill, motivation, a	27 The rotated on engangeric testing rogy of	
innovación die	Kaizen is applicable across different Cultural settin	Innovation hence has almost nothing to do w cultural	
Applicability globally		differences. The management syste of applying	
	This is so because the most important defining factors	innovation is concerned only top management than	
	Kaizen are workers' skills, motivation, and t	workers	
	management commitment .Kaizen helps enterpr		
Appropriate developmen	become several times as competitive as they are now. Suitable for developing countries whose MSEs perfo	BPR is better suited for developed nation, f	
And learning environme	along traditional lines and works well for slow-growth i		
This learning environme	costly match. It support lifelong learning adaptable		
	flexibility the organizational response also paradi		
		learning but	
	shift. Focused on lifelong employment	assign the worker after full implementation Ri person at	
		the right place.	
Pace of change	Incremental gain may often take a number of yeat	Re-engineering as opposed and no-room incremental	
	complete. Focused on minor, slows a incrementation	change. It is abrupt once and for large step. Radical	
	improvement	design of business process achieve breakthrough results.	
measurement and Stabili	It is easy to assess the overall success or failure of t	Difficult to measure and the overall success of t	
enterprise. Changes are Highly stable, predictable a		enterprise Changes are spontaneous and less	
	keep going over time sustain the business	predictable, failed change program	
Investment orientation	Kaizen directly works on workers and managers a	BP focuses customer satisfaction alone such	
	makes them several times as competent as they are no	cost, quality, service and speed.	
Bureaucratic syst	It is fully decentralized (bottom up) management system n	Centralized It is exposed to Downsize and sta	
business system	-judgmental, non-blaming .both friendly for customers a	for restructuring layoffs happens duri implementation it i	
	employees ,supports	exposed to persona l Atta and revenge, it is the support	
	Collectivism business environment like Toyota car	individual business environment like Hammer car	
Cost	Without or less costly i.e. with current resources	Fundamental rethinking and radical design	
	Kaizen can be implemented even start with zero initial	business process to achieve dramatic improvement	
		Requires huge investment Outlays.	
Everyday application	It focused on prevention not cure. Kaizen is practiced ev	It focused on cure not prevention. BPR can't	
	time. This continuous application nature of Kaizen he	used on every day basis. Hence, it Can't be us	
	solve whenever flaws arise in the process.	whenever flaws are detected in the process.	

Source: Faculty of Financial Accounting Management Craiova (Amended by the researcher 2010/2014)⁷

Indeed, all organizational performance and effectiveness have its own strength and weakness but the researcher paying attention on KAIZEN/TQM. Certainly the originators of TQM did it in the Japan with Deming but properly applied in their almost entire Japanese industry. It can be concluding that the main differences between

Kaizen and BPR as follows. MacDonald and Dale (1999) indicated firstly, large step changes (BPR) are riskier, more complex and more expensive than continuous improvement (Kaizen). This implies that Kaizen may be preferable for developing countries for certainty cost and simplicity reasons. Secondly, BPR places more emphasis on equipment and technology rather than people; Kaizen is the opposite. Given that developing countries are relatively technology scarce and labor abundant though workers in developing countries may not be highly skilled, their comparative advantage appears toile in implementing Kaizen. Thirdly, re-engineering tends to concentrate on one process at a time using a project planning methodology, whereas Kaizen takes a more holistic view of the organization, building improvement in to all aspects of business operation. As observed in the above table Kaizen may preferable for developing countries for certainty, cost and simplicity reasons. BPR places more emphasis on equipment and technology rather than people; Kaizen is the opposite one.

2.4.7 BUSINESS PROCESS RE-NGINEERING

Business Process Re-engineering (BPR) can be defined as:

... a radical scrutiny, questioning, redefinition and redesign of business processes with the aim of eliminating all activities not central to the process goals ... and automating all activities not requiring human judgmental input, or facilitating that judgment at reduced cost (Thomas 1994, p.28).

BPR was championed by Michael Hammer and James Champy (1994) in the book Re-engineering the Corporation in which they advocated that old systems be discarded and replaced with new, more innovative and effective processes. BPR demands lateral thinking that extends beyond the current boundaries in order to achieve a more effective organization.BPR has been heavily criticized in the literature. One criticism is that BPR is focused on the implementation of new technology, rather than the improvement of business processes.

Information technology companies are selling 'solutions' to business problems and are promoting the existence of problems merely to enhance sales of their own products and services (Thomas, 1994). BPR has also been criticized as being associated with downsizing and cost-cutting, with little regard for quality or long-term business objectives (Mumford &

Hendricks 1996). However, Hammer has defended BPR, stating that it was not intended as a way to simply slash labor costs, but to streamline work processes, remove bureaucratic procedures and increase efficiency (cited in Mumford & Hendricks 1996).

BPR starts with a vision or idea. However, ideas only come from three sources — they can be copied from other companies (benchmarking), bought (from an IT company or consultant), or they can be original ideas (Thomas 1994). Benchmarking does not allow competitive advantage and buying the idea is expensive and often results in the purchase of a 'solution' which is not relevant to the business to which it is sold.

While original ideas seem to be the only way to develop unique and relevant solutions, they are often developed within existing and constricting frameworks to maximize the chances of them being accepted. Indeed, original ideas are criticized by Thomas who believes that the acceptance of an idea is 'inversely related to its radicalness, especially when associated, as it is so often, with significant downsizing' (1994, p. 30)

2.4.8 COMPARATIVE ANALYSIS

Table 1 provides an outline of the similarities and differences between each of the three approaches under investigation. The subsequent paragraphs explain these comparisons.

Table 2:2 Comparison between OD, TQM and BPR

OD	TQM	BPR

Description:	A long-term, system	Concerned with improving work	Particular approach
	wide application of	processes and methods in order	concerned with
	behavioral science	to maximize the quality of goods	rethinking current
Type of Change:	Planned, incremental	Planned, continuous	Planned, frame-braking
Aim:	Increase organizational	Keep existing customers by	To redefine existing
	efficiency and problem	meeting or exceeding their	work methods and
	solving ability.	expectations concerning	processes to improve
Key Driver:	Often triggered by a	Increasingly competitive market	Competitive pressures
	problem such as a	and the need to compete for	and intense need to cut
	communication or	specific customer demands.	costs.
	culture breakdown.	May also be driven by specific	
Change Agent:	External or internal	External or internal	External consultant
Learning	Single or double loop	Single or double loop	Double loop
Nature of culture	Fundamental focus on	Customer focused values	Values objectivity,
change:	core values and people		control, consistency and
Change to team	Assumption that	Often requires a shift to team	Yes. Requires a shift to
based work:	Organizations are	based work	team based work
	complex social systems		because the work is
	based on groups.		process based rather
			Than task based.

Developed from: Cummings & Worley 1997; Harvey & Brown 1996; Moosbruker & Loftin 1998; O'Neill & Sohal 1997.

2.5. Determinants of effective kaizen implementation

To implement Kaizen successfully in any organization needs top management commitment, performance measurement, communication of results, recognition and rewards, good training program, good program coordination and methodology or tools. Hence, failure to carry out these activities and put in place an organizational structure, leads to the collapse of the implementation of kaizen (Fermento et.al, 2013; Farris, 2006; Hirata, 2001). According to Farris (2006) top management commitment, performance measurement, communication of results, R&R and training are grouped under top management factor and the others are program coordination factor and methodologies or tools factor.

2.5.1. Top Management Factor

A. Top Management commitment

Management commitment is needed so that participation and teamwork become part of the organizational culture (Terziovski et. al, 2002). It is not possible to develop a continuous improvement program without a strong commitment from top and senior management. Directors must agree to commit the required resources; align activities with strategic objectives; establish systems, procedures, and policies; and, most importantly, generate a culture of continuous improvement (Fermento et.al, 2013).

Despite these glaring and challenging problems, in order to stay competitive in an increasingly global market place and with an increase in customer demands, a number of foreign companies are forced to rethink their manufacturing and management approach to lower costs of production, minimize waste, improve productivity, boost quality, and achieve sustainability. Thus, if top management of kaizen companies in other cultures has the desire to thrive for a healthy long term, before starting on a kaizen transition, management needs to be passionately committed to undertaking an assessment of its own internal and external conditions. Also, it needs to see if it has tailored its activities to meet domestic and global customers. In addition, when transferred to other cultures, companies need to use dedicated cross functional teams to improve a targeted manufacturing work area (Kirby and Greene, 2003, and Heizer & Render, 2010). Since the benefits of Kaizen principles come gradually and its effects are felt usually on a long-term basis, it is obvious that Kaizen can thrive only under top management that has a genuine concern for the long-term health of the company. It has often been pointed out that one of the major differences between Japanese and Western management styles is their timeframes. In general, Japanese managers have a long-term perspective, while Western managers tend to look more for short-term results. This difference is also reflected in the way each management style approaches improvement.

Western management is usually reluctant to introduce improvement gradually and tends to favor innovation, which is more visible and provides an immediate return. If management makes positive use of the process-oriented way of thinking to support innovation and further reinforces it with a Kaizen approach, it will find that the company's overall competitiveness will be improved in the long run (Thessaloniki, 2006).

Successful implementation of Kaizen requires a significant change in values, attitudes and roles of management levels of the organization. The appropriate and complete development of Kaizen program is basically executed by top management members that eagerly support and facilitate

their teams. This is because the management's role in encouraging and supporting their employees is critical to ensure successful implementation and ongoing application of the Kaizen concept (Wakhlu, B., 2007).

B. Performance Measurement

One of the main aims of Kaizen is to improve business and worker productivity. Productivity can be measured in several ways. For example, Czabke (2007) identified cost savings as a measurement of productivity improvement when surveying wood products companies. Czabke's (2007) research also relates productivity improvement to a company's competitiveness, lead time, and labor productivity. The development of continuous improvement capacities requires a process of monitoring and measuring results against the strategic objectives of the firm (Bessant & Francis, 1999).

In addition, Continuous improvement is based on continuous assessment techniques applied to systems, processes, and key results (Das et.al, 2013). Improving on-time delivery of products is another measure of performance that can be used to evaluate the implementation of Kaizen (Gunasekaran et. al., 2004).

C. Communication of Results, Recognition and Rewards

The experiences feedback within a continuous improvement program allows the building, analyzing, and facilitating of the exchange of knowledge between experts in problems solving. When teams show their results for internal events, the knowledge they have developed is deployed beyond their own team members and applied to the whole organization. Additionally, in cases of external events, showing the successful results of a project operates as a motivational factor. Significant contributions measured in terms of their impact on results are usually rewarded. These recognition programs can take different forms but always attempt to reinforce and spread positive attitudes (Buch et.al, 2013).

Reward and recognition (R&R) have various functions and can be valuable tool at organizations on their road for TQM as for example:

♣ They improve the reinforcement of quality-related behavior and achievements.

♣ They show organizational values, and they show how the organization appreciates efforts.

They indicate achievement, and R&R activities provide feedback which is an element of continuous improvement (Thessaloniki, 2006).

Recognition is also a form of feedback about the result of individual or team efforts. It shows the individuals or the teams that they are on the right track toward continuous improvement. Recognition as feedback can come from supervisors, other teams, internal customers in the organization, or external customers in the marketplace. Kaizen philosophy demand empowered employees, team players and cross-functional activities. R&R can motivate these individuals and groups to continue their active participation in the organization. It will also create a positive environment for various teams to compete against each other and these give a 'win-win' situation between the organization and employees. Employees can also be motivated to utilize various TQM tools, solve problems, and to interact with internal and external customers (Thessaloniki, 2006).

According to Deming's views, R&R can help transform the organization toward a philosophy of quality. Some forms of recognition, such as awards and plaques, show publicly that the individual or team has achieved some degree of success within TQM frame. They are a visible indicator, both to the team and to outsiders, of a job well done. So recognition highlights employees and teams who make a definite contribution to the continuous improvement or TQM effort. Such recognition stimulates additional effort in employees (Thessaloniki, 2006).

D. Training

Modifying the classic structure of problem-solving using trial and error based on individual experience to the scientific method using teams requires specific training in methodologies and tools for analysis. In addition to the need of large-scale training, it is reasonable to start with upper management and focus on the agents of change, which will generate a big impact on the process (Spear, 2004). Several studies highlight the importance of implementing training in basic tools and of moving toward new tools as soon as more complex problems make them necessary (Bacdayan, 2001; Wood, 2003). Van Aken et al. (2010) further detailed the importance of having an internal facilitator or other individual coach small Kaizen team members in the PDSA

problem solving cycle, including how to effectively gather data needed to make informed decisions.

Most companies fall prey of training all their employees at the same time for a quality program that may take months or years before the employees can be opportune to implement what they had learned. Due to this long waiting, most of the employees may forget some critical points they did learned. Some companies don't bother to commit all the employees to be affected hence those who are not involve will criticize the program and show reluctant to implement any recommendation. All of the organizations insist that with the initial project that practitioner not be able to shortcut the process and rush to analyze and improve stages. One of the hardest things to do is train people to follow the process and not their intuition. Kaizen has been proven to work, with countless companies experiencing sustainable gains, but only when the complete process is followed without any shortcuts (Bacdayan, 2001; Wood, 2003).

2.5.2. Program Coordination Factors

If continuous improvement is inadequately deployed and poorly coordinated, the process becomes less effective, even after achieving some initial results(Choo, A.; Linderman, K.; Schroeder, R., 2007)

- **i. Deployment:** The systemic approach (Deming, 1993) requires that different processes are viewed as part of a global system where the final result depends on the quality of the interactions between them. In this sense, it is unthinkable for continuous improvement to work without the integration of all sectors and processes
- **ii.** Coordination: The promotion of continuous improvement within the organizational routine requires actors which facilitate this within day-to-day activities. This role goes beyond specific team leaders and refers to the figure of one or more internal coordinators who support activities, facilitating access to resources and to providing methodological advice to team members (Fermento et.al, 2013). Furthermore, regular forums to share knowledge and ideas between the company and the broader community can be maintained through dissemination of publications and postings about productivity that may provide the company with a benchmark as it improves its productivity, skills and techniques when compared with similar companies (GRIPS, 2011).

2.5.3. Methodology and Tools Factor

The existence of a common scientific method is vital, and should include a predetermined routine of steps for the development of improvement projects (Forrester, 2000; Garvin, 1993). A formalized methodology enables a common working basis on which to developing changes. This systematic analysis process replaces the traditional trial-and-error approach to problem-solving (Bateman, 2005).

A previous study of Australian firms by Terziovski, M.; Sohal, A. S. (2000) shows that these companies still prefer the seven basic tools over more advanced ones such as Failure Mode and Effect Analysis and Quality Function Deployment. Another study conducted in Argentina demonstrates the ongoing use of the PDCA cycle and methods derived from it in a high percentage of improvement projects.

2.5.4 Perception of employee's factors

Perception is the attitude towards policies concerned with pay, recognition, promotion and quality of working life, and the influence of the group with whom they identify (Armstrong, 2006). As Arnold *et al* (1991) comment, research evidence has shown that people's avowed feelings and beliefs about someone or something seemed only loosely related to how they behaved towards it and thus the study of perception is critical toward formulation and management of policies in an organization. Dash et al. (2008) report that the factors of recognition for performing well, chances of promotion, professional growth, compensation and incentive schemes, are perceived as motivating factors for employees. The introduction and implementation of a performance management system carries profound implications for both employees and organizations. For employees, performance appraisals have direct implications for rewards and recognition.

Organizations invest huge amounts of financial and non-financial resources on performance management systems, and it is important that such systems are owned and used effectively by all concerned. Therefore, employees' perceptions of the system are vital (Fletcher 2004).

According to Messer and White (2006), employee's perceptions of fairness affect their likelihood to demonstrate organizational citizenship behaviors'. In this case, perceived unfairness and ineffectiveness of the performance management system can result in counterproductive and sometimes detrimental behavior from employees. When individuals perceive that they are treated fairly, they express greater satisfaction with social relationships (Clay-Warner, Hegyedt & Roman, 2005, p.89). This is an indication that organizations and their systems and processes are susceptible to the power of human perceptions. Bretz, Milkovich and Read (2002) indicate that the most important performance appraisal issue faced by organizations is the perceived fairness of the performance review and the performance appraisal system. Their findings suggested that most employees perceive their performance appraisal system as neither accurate nor fair. Skarlicki and Folger(1997) suggest that the appraisal process can become a source of extreme dissatisfaction when employees believe the system is biased, political, or irrelevant. In general, research indicates that perceptions of fairness arise from consideration of the outcomes received (outcome fairness); the procedures used to determine those outcomes (procedural fairness); and the way in which the decision- making procedures were implemented and explained (interpersonal fairness) (Smither, 1998).

Process versus result

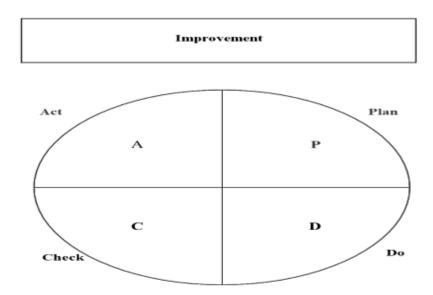
Kaizen fosters process oriented thinking because processes must be improved for results to improve. Failure to achieve planned results indicates a failure in the process. Management must identify and correct such process based errors. Kaizen focuses on human efforts an orientation that contrasts sharply with the results- based thinking in the West. A process-oriented approach also should be applied in the introduction of the various kaizen strategies: the plan- do-check-act (PDCA) cycle; the standardize-do-check-act (SDCA) cycle; quality, cost, and delivery (QCD); total quality management (TQM); just- in-time (JIT); and total productive maintenance (TPM). Kaizen strategies have failed many companies simply because they ignored process. The most crucial element in the kaizen Process is the commitment and involvement of top

management. It must be demonstrated immediately and consistently to ensure success in the kaizen process.

Following the PDCA/SDCA cycles

The first step in the kaizen process establishes the plan- do- check-act (PDCA) cycle as a vehicle that ensures the continuity of kaizen in pursuing a policy of maintaining and improving standards.

Figure.2.3. The plan- do- check- act (PDCA) cycle.

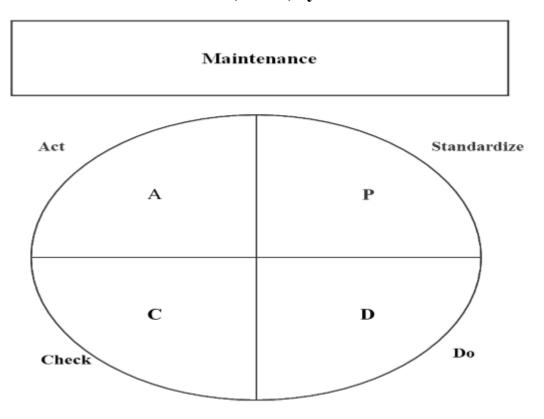


It is one of the most important concepts of the process (see Figure 2. 3). Plan refers to establishing a target for improvement (since kaizen is a way of life, there always should be a target for improvement in any area) and devising action plans to achieve that target. Do refer to implementing the plan. Check refers to determining whether the implementation remains on track and has brought about the planned improvement. Act refers to performing and standardizing the new procedures to prevent recurrence of the original problem or to set goals for the new improvements.

The PDCA cycle revolves continuously; no sooner is an improvement made than the resulting status quo becomes the target for further Improvement. PDCA means never being satisfied with the status quo. Because employees prefer the status quo and frequently do not have initiative to improve conditions, management must initiate PDCA by establishing

continuously challenging goals. In the beginning, any new work process is unstable. Before one starts working on PDCA, any current process must be stabilized in a process often referred to as the standardize- do- check- act (SDCA) cycle (see Figure 2. 4). Every time an abnormality occurs in the current process, the following questions must be asked: Did it happen because we did not have a standard?

Figure 2.4 the standardize do-check-act (SDCA) cycle



Did it happen because the standard was not followed? Or did it happen because the standard was not adequate? Only after a standard has been established and followed, stabilizing the current process, should one move on to the PDCA cycle. Thus the SDCA cycle standardizes and stabilizes the current processes, whereas the PDCA cycle improves them. SDCA refers to maintenance, and PDCA refers to improvement; these become the two major responsibilities of management.

Waste (Muda) elimination

Muda in Japanese means waste. The resources at each process people and machines either add value or do not add value and therefore, any non-value adding activity is classified as muda in Japan. Work is a series of value-adding activities, from raw materials, ending to a final product. Muda is any non-value-added task. In Kaizen philosophy, the aim is to eliminate the seven types of waste (7 deadly wastes) caused by overproduction, waiting, transportation, unnecessary stock, over processing, motion, and a defective part (Thessaloniki, 2006).

These aims to reduce the following common types of waste that occur during the production process (Quesada and Buehlmann, 2011):

- ➤ Overproduction: producing more or a product than is needed, which must be addressed to avoid excess inventory and holding costs;
- **Waiting:** equipment or operators taking too much time and delaying progress;
- ➤ Unnecessary transportation: using more than an optimized rate of transportation might cause waste and also increase transportation costs;
- ➤ Over processing or incorrect processing: project orders should be well defined and accurate to implement in order to avoid wrong outputs. As a result of accumulated costs customers would be unsatisfied with the service:
- Excess inventories: excess inventories will cause most of other shortages, such as long waiting times, damaged products, and unnecessary transportation, which adds to holding and production costs;
- ➤ Unnecessary movement: employee-related movements that are not urgent or necessary for the process;
- ➤ **Defective products:** since it is a customer-oriented project, the products that are not improved towards customer demand will lead costs; and
- ➤ Unused employee creativity: not listening to employees will decrease the knowledge shared between people within the company.

Five- S (5s)

The 5S system was developed in Japan after World War II as part of a country-wide push to improve quality efficiency (Becker, 2001). Conceptually, 5S can be defined as one of the quality tools that is used to reduce waste and optimize productivity through maintaining an orderly workplace and using visual cues to achieve more consistent operational results (Janakiraman & Gopal, 2007).

According to Thessaloniki (2006), 5s described as the acronym of five Japanese words which means 'housekeeping'. The concept of 5S stands for seiri (sorting out), seiton (neatness), seiso (cleanliness), seiketsu (standardization) and shitsuke (discipline).

The five s approach is presented briefly as follows for each one from the five activities:

- ➤ SEIRI Sorting The first state of 5s is to organize the work area, leaving only the tools and materials necessary to perform daily activities. When "sorting" is well implemented, communication between workers is improved and product quality and productivity are increased. It is making the difference between necessary and useless things in GEMBA (working place), giving up the useless ones.
- ➤ SEITON- Ordering Arrangement the second stage of 5S involves the orderly arrangement of needed items to they are easy to use and accessible for "anyone" to find. Orderliness eliminates waste in production and clerical activities. The ordering of all the items after SEIRI.
- ➤ SEISO- SHINE the third stage of 5S is keeping everything clean and swept. This maintains a safer work area and problem areas are quickly identified. An important part of "shining" is "Mess Prevention". In other words, do not allow litter, scrap, shavings, cuttings, etc., to land on the floor in the first place cleaning and disturbance detection, the working areas/equipments will be clean.
- ➤ SEIKETSU Standardizing The fourth stage of 5S involves creating a consistent approach for carrying out tasks and procedures. Orderliness is the core of "standardization" and is maintained by visual controls. The extension of the cleaning concept to each individual alongside with the continuous practice of the three steps 3S.
- ➤ SHITSUKE Disciplining this last stage of 5S is the discipline and commitment of all other stages. Without "sustaining" your workplace can easily revert back to being dirty and chaotic. That is why it is so crucial for your team to be empowered to improve and

maintain their workplace. When employees take pride in their work and workplace it can lead to greater job satisfaction and higher productivity.

Getting self-discipline and getting used to be each involved in the 5S actions through standard application (Imai 1986). Benefits of 5s are-Improve safety, decrease down time, raise employee morale identify problems more quickly, develop control through visibility establish convenient work practices, increase product and process quality strengthen employees' pride in their work, promote stronger communication among staff and empower employees to sustain their work area (Imai 1986).

Quality Circle (QC) in Kaizen

A kaizen strategy includes small-group activities formal, voluntary, intra company groups organized to carry out specific tasks in a workshop environment. The most popular type of small group activity is quality circles, designed to address not only quality issues but also such issues as cost, safety, and productivity, quality circles may be regarded as group-oriented kaizen activities (Imai, 1997)

Quality circles consists of small group of employees from all levels of the existing hierarchical structure within an organization, voluntarily involved in the process of identifying, analyzing and formulating solutions to various technical, manual and automation related problems encountered in daily work life(Kannan & Rajan ,2011). Another definition of Quality Circles is refers to quality circles as a small group of employees of the same work area, doing similar work that meets voluntarily and regularly to identify, analyze and resolve work related problems. Quality Circle revolves around the principles of voluntary participation and collaborative decision making (Khond et.al, 2013).

The basic principles behind quality circle activities are: to contribute for improvement & development of the organization, to exercise human capability fully and to explore hidden capabilities and to respect humanity & build a worthwhile to live in happy positive environment (Chaudhary & Yaday, 2012).

The main methods used to solve problems using quality circles are brainstorming, collection of data, cause-effect diagram and cumulative line diagram (Chaudhary & Yadav, 2012). Among

the extensive list of organizational and individual outcomes that are claimed to be affected by the quality circle process are productivity, quality, absenteeism, grievance rates, job satisfaction, organization commitment, and morale (Barrick & Alexander, 1987).

Objectives of Quality Circle: The perception of Quality Circles today is appropriateness for use and the tactic implemented is to avert imperfections in services rather than verification and elimination. Hence the attitudes of employees influence the quality; it encourages employee participation as well as promotes teamwork. Thus it motivates people to contribute towards organizational effectiveness through group processes (Vishal, & Gaikwad, 2009).

The following could be grouped as broad intentions of Quality Circles:

- 1. To contribute towards the improvement and development of the organization or a department.
- 2. To overcome the barriers that may exist within the prevailing organizational structure so as to foster an open exchange of ideas.
- 3. To develop a positive attitude and feel a sense of involvement in the decision making processes of the services offered.
- 4. To respect humanity and to build a happy work place worthwhile to work.
- 5. To display human capabilities totally and in a long run to draw out the infinite possibilities.
- 6. To improve the quality of products and services.
- 7. To improve competence, this is one of the goals of all organizations.
- 8. To reduce cost and redundant efforts in the long run.
- 9. With improved efficiency, the lead time on convene of information and its subassemblies is reduced, resulting in an improvement in meeting customers due dates.
- 10. Customer satisfaction is the fundamental goal of any library. It will ultimately be achieved by Quality Circle and will also help to be competitive for a long time (Vishal & Gaikwad, 2009).

2.5.4 Conceptual framework

The leading factors in effective implementation of Kaizen (continuous improvement) are management commitment performance measurement communication of results, rewards and recognition, training, program coordination and methodologies or tools (Fermento et.al, 2013; Farris, 2006; Hirata, 2001)

According to Farris (2006) Management commitment, performance measurement, communication of results, recognition and rewards and training are grouped under top management commitment factors. The following conceptual framework in figure shows relationship between factors of kaizen implementation and effective kaizen implementation.

CHAPTER THREE

3. RESEARCH METHODOLOGY

3.1. Research Design

A research design is a master plan that specifies the methods and procedures for collecting and analyzing the needed information. A research design provides a framework or plan of action for the research. A mixed research approach which employed quantitative analysis supported by qualitative from interview results were used. The study was employee explanatory research design to assess the determinants of effectiveness of Kaizen in Kadisco Paints and Adhesive Share Company.

3.2. Data Sources

The study aims to determine the determinant factors of effective kaizen implementation in Kadisco Paints and Adhesive Share Company. In order to do the research, the researcher used both primary and secondary sources of data. The primary source of data had to obtain through questionnaires from the employees and managers of the company. Secondary data was obtained from company reports and records about kaizen and related concepts in order to support the investigation through different academic and empirical literatures.

3.3. Data Collection Instruments

The primary data was collected by using structured questionnaire. According to Voss et al., (2002) questionnaires can increase the efficiency of data collection, and makes it easier to reach a broader sample of persons to collect the data from many respondents; it saves cost of collecting information and saves time The questionnaire contains Four Sections: The first section consists of background information of the respondents; the second section gathers data on factors of effective kaizen implementation (top management commitment, program coordination factor and methodologies or tools factor). The third section gathers data about effectiveness of kaizen and finally the fourth section consists of questions related perception of employees towards effective

kaizen implementation. The questionnaires was structured based on the 5- point Likert scales, strongly agree, agree, neutral, disagree and strongly disagree, which is commonly used tool for collecting standard response from respondents.

3.4. Reliability and Validity

Pre-testing questionnaire is essential to increase the reliability, validity and practicability of the questionnaires. Thus, to check validity of the questionnaire, before the questionnaires had to administered by the researcher, some useless, repeated or redundant and ambiguous items had to omitted and items was checked according to standards in terms of adequacy, structuring and sequencing of ideas. Based on comments from different experts, the items were reduced and then, the final drafted questionnaire for 12 items of top management factor questionnaire, 11 items for methodologies and tools factor, 2 items for program coordination factor questionnaire, 5 items perception towards kaizen implementation and 5 items of effective kaizen implementation were structured in to five point scales. In order to determine the internal consistency of items, questionnaires were tested before the actual data distribution for the respondents. The questionnaire was distributed to 20 employees of Kadisco Paints and Adhesive Share Company and Cronbach's alpha was found to be above 0.7 which shows the questionnaire is reliable (Table 3.1).

Table 3.1: Pretest results on internal consistency of items of factors in the questionnaire

Questionnaire	Cronbach's alpha
top management factor	0.856
methodologies and tools factor	0.862
program coordination factor	0.782
perception towards kaizen implementation	0.824
effective kaizen implementation questionnaire	0.894

3.5. Variables in Research

The leading factors in effective implementation of Kaizen (continuous improvement) are management commitment performance measurement communication of results, rewards and recognition, training formalization, continuity deployment, good program coordination and methodologies and tools (Fermento et al., 2013; Farris, 2006; Kuluarachchi, 2009; and Hirata, 2001).

3.5.1. Dependent variable:

The dependent variable of the study is effective implementation of Kaizen: means continuous improvement in quality of products or services, productivity, cost/waste reduction, better safety and employee's satisfaction in the company. The dependent variable implementation of effective Kaizen was measured using a likert scale.

3.5.2. Independent Variables

The independent variables of the study are:

Top management factors: These are top management commitment, performance measurement, communication of results, reward and recognition, training program.

Program coordination factor: These are deployment and coordination of the program

Methodologies and tool: This consists PDCA cycle, 5s, waste elimination & quality circle.

3.6. Research Population and Sampling Techniques

The target populations of this study comprised of all employees in Kadisco Paints and Adhesive Share Company, who have two years of work experience and above, except the top management of the company.

Kadisco Paints and Adhesive Share Company is a leading Paints and Adhesives manufacturer in Addis Ababa, Ethiopia, established in 1968 for the distribution of automotive spare parts, Paints, Adhesives and other Chemical products. In 1979, Kadisco expanded its distribution activities to the manufacturing of Adhesives with a projection to begin in the sector of coatings. Now Kadisco holds a major market share in the construction, automotive, industrial, wood, adhesives sectors of industry, where at present a few players (up to 10 factories) have entered. The company has a total of 167 employees who work in a permanent basis.

The study use simple random sampling technique (every member of the population must have an equal chance of being chosen), large enough to satisfy the need of the investigation being under taken and unbiased (Collis and Roger Hussey, 2003). Sampling frame for this study was all staff

in Kadisco Paints and Adhesive Share Company except the top management who has worked for at least two years in the Company.

This sample size is calculated based on the sample size determination formula developed by (Kothari, 2004). The formula is given as:

$$\mathbf{n} = \mathbf{Z}^{2}.\mathbf{p.q.N}$$

$$\mathbf{E}^{2} (\mathbf{N-1}) + \mathbf{Z}^{2}.\mathbf{P.q}$$

Where

n=sample size

Z=values of the standard variation at 95% confidence interval (1.96)

p=sample proportion (0.5)

q=1-p

E=the estimate should be within 5% 0f the truth value (sampling error)

N= the total population

Based on the above formula, the sample that was taken in Kadisco Paints and Adhesive Share Company is 117 workers. The sample members were selected through the use of simple random sampling technique (lottery method) specifically by ticking them from the list of the employees.

3.7. Data Analysis

All the data in the answered questionnaire were coded and entered into a Statistical Package for Social Science (SPSS), version 20.0 before analyses.

Descriptive analysis

The study used descriptive statistics through frequency tables, percentages, mean and standard deviation in order to compare and contrast different categories of sample units with respect to the desired characters so as to draw some important conclusions.

Pearson Correlation Analysis

In this study Pearson's correlation coefficient was used to determine the relationships between factors (top Management factor, program coordination factor and methodology or tools factor) and effective implementation of Kaizen. The Pearson correlation coefficient, denoted by the symbol (r), is calculated in order to establish whether a relationship existed between the independent variables and the dependent variable.

Multiple Regression Model

The inferential statistics that use employed in this study is multiple linear regression analysis which was used to determine the effect of independent variables (top Management factor, program coordination factor and methodology or tools factor) on the dependent variable effective implementation of Kaizen.

The model of multiple regressions on this study was based on two sets of variables, namely dependent variables (effective implementation of Kaizen) and independent variables (top Management factor, program coordination factor and methodology or tools factor). The basic objective of using regression equation on this study is to make the researcher more effective at describing, understanding, predicting, and controlling the stated variables. The study runs regression analysis of the independent variables on effective implementation of Kaizen.

$$Y_1 = \beta_0 + \beta_1 X_1 + \beta_2 X_2 + \beta_3 X_3 + \beta_4 X_4$$

Where Y is the dependent variable- effective implementation of Kaizen

 X_1, X_2, X_3 , and X_4 are the explanatory variables top Management factor, program

Coordination factor and methodology or tools factor

 β_0 , β_1 , β_2 , β_3 and β_4 are the regression coefficients to the respective independent variables which measure the change in the mean value of Y, per unit change in their respective independent variables.

3.8. Ethical Considerations

As this research is conducted by using quantitative method approach, the ethics in collecting and gathering the quantitative information also discussed. In order to seek permission to conduct

this study quantitatively in the targeted organization, a letter of permission was obtained from school of graduate studies of St.Mary's University.

The consent letter sent out to the targeted company. This helped the respondents to have clear information about their rights and consequences in giving the data. On top of that, the issue of honesty and integrity when collecting the respondent's information quantitatively also need attention from the researcher. In this case, the researcher gave a respect to the respondent's views and answer given in the questionnaire. In addition, the confidentiality of the information of the respondents was also kept in an appropriate manner. Similar with the ethical issue in conducting the quantitative method, the issue of honesty and integrity also crucial in ensuring the validity of the data collected. In this case, the researcher gave respect to the informants' views and response about anonymity on the questions asked.

CHAPTER FOUR

4. DATA PESENTATION ANALYSIS AND DISCUSSION

This chapter deals with the data presentation, analysis and interpretation of the responses of the

factory Kaizen Steering Committee members, Kaizen Officers, Kaizen Facilitators and Kaizen Production Team Leaders of Kadisco Paints and Adhesive Share Company. The questionnaires were distributed to employees of the company. The data thus obtained were interpreted quantitatively in order to investigate the determinants for effectiveness of kaizen implementation. In addition, the findings from data collected from Main Division heads (management staff) through interviews were presented qualitatively to support the quantitative analysis. In this study out of 117 questionnaires distributed to employees of Kadisco Paints and Adhesive Share Company, 110 responses were returned. Total returned responses are completed and employed in the analysis, which represents the response rate 94.02%.

4.1. Demographic Characteristics of Respondents

This portion of the survey is concerned with background of the respondents to understand the respondents who participated in completing the questionnaire for this research. Respondents were requested to fill their demographic characteristics such as sex, age, level of education, work experience and their position in the company. The profile of respondents is presented in table 4.1. When we look the respondents' gender wise, about 68.2% of the employees were males. This is an indication of a high male composition of the respondent staff of Kadisco Paints and Adhesive Share Company.

When we see respondent's age range majority 40.9% of the employees of the factory had age of 29-39 years and 31.8% in the age range between 40–50 years and only 11.8% of the respondents are found in the age range of 50-60. This shows most of the employees of the company are adults. The majority of the respondents are certificate holders which accounts 30.9% as the nature of the factory demands technical personnel whereas 26.4% and 16.4% of the participants are diploma and degree holders respectively. About 23.6 % of the samples are from Grade 10 and below and only 2.7% of the samples are masters holders and above. In addition, most (84.5%) of samples are employees (Table 4.1).

As shown in Table 4.2 the work experience of the respondents shows that the majority had an experience of 2-5 years (69.1%) followed by 6-10 years (20.9%). The remaining 11% of the respondents had served 11 to 15 years. This shows that majority (90%) of the respondents had a work experience of less than 10 years.

Table 4.1: Demographic characteristics of the respondents in Kadisco Paints and Adhesive Share Company

Measures		Frequency	Percentage (%)
Gender	Female	35	31.8
	Male	75	68.2
	Sub total	110	100
Age	18-28	17	15.5
	29-39	45	40.9
	40-50	35	31.8
	50-60	13	11.8
	Sub total	110	100
Level of Education	Grade 10 and below	26	23.6
	Certificate	34	30.9
	Diploma	29	26.4
	Degree	18	16.4
	Masters and above	3	2.7
	Sub total	110	100
position in the factory	case team leader (manager)	7	6.4
	Supervisor	10	9.1
	Employee	93	84.5
	Sub total	110	100
Work Experience	2-5 years	76	69.1
	6-10 years	23	20.9
	11-15 years	11	10.0
	Sub total	110	100

Source: Field survey, 2016

4.2. Descriptive Analysis

In this analysis the response for each specific statement are compared using the mean and standard deviation score. The degree of agreement or disagreements of the respondent for each statement are also analyzed.

To measure the level of effectiveness of kaizen implementation, the items of the instrument were analyzed with the help of descriptive statistics. The higher the mean score, more than the respondent employee agreed with the statement and vice versa. The figures for standard deviation (SD) also indicate the degree to which responses varied from each other; the higher the figure for SD, the more variation in the responses.

As presented in Table 4.2, top management factor had a mean score of 4.07 with standard deviation of 0.579 followed by methodologies or tools factor with mean score of 4.03 and standard deviation 0.515 respectively. On the other hand the mean score of perception of employees towards effectiveness of kaizen implementation was 3.98 with standard deviation 0.572 and lastly program coordination factor had mean score of 3.89 and standard deviation 0.592. This implies the mean score of program coordination factor is lower compared to other factors. Besides there is high variation in terms of program coordination related matters among employees of the company.

The results also showed that the mean score of effective kaizen implementation of the factory was 4.03 and its standard deviation is 0.559. According to Zaidatol & Bagheri (2009) the mean score below 3.39 was considered as low. Thus the medium mean score of factors in this study showed that in the factory the top management factor, program coordination, methodologies or tools and perception towards effectiveness of kaizen implementation factors were in a medium status and the effectiveness of kaizen implementation in the company can be taken as good. This indicates that there is unified commitment and involvement of both top level management and workers in different activities including decision making regarding different issues. This shows the kaizen implementation in Kadisco Paints and Adhesive Share Company is above the average performance.

On the other hand, from the interview held with management staff in different work units, the commitment of level has, no doubt, increased and the involvement of most top level management has been high. However, for this to be taken as a certain outcome, it needs further continuous assessment for its sustainability.

Table 4.2 Descriptive statistics of Relationship of independent variables to effectiveness of kaizen implementation

	N	Mean	Std.Deviation
Top management factor	110	4.07	0.579
Methodological and tools factor	110	4.03	0.515
Program coordination factor	110	3.89	0.592
Perception towards effectiveness of kaizen implementation	110	3.98	0.572
Effectiveness of kaizen implementation	110	4.03	0.559

Source: Field survey, 2016

4.3. Factors affecting Effective kaizen implementation

Even though, all the top management factor, methodological and tools factor, program coordination factor and perception towards implementation factor affect the kaizen implementation, this does not necessarily mean that all have equal impact. This can be further investigated by the correlation analysis.

4.3.1. Correlation Analysis

The following section presents the results of Pearson's Product Moment Correlation on the relationship between top management, methodological or tools, program coordination and perception towards implementation factors with effectiveness of kaizen implementation. Higher correlation value indicates stronger relationship between both sets of data. When the correlation is 1 or-1, a perfectly linear positive or negative relationship exists; when the correlation is 0, there is no relationship between the two sets of data (Vignaswaran, 2005). According to Yalew Endawek (2011) the interpretation of strength of correlation coefficient is shown in table 4.3

.Table 4.3 Interpretations of strength of correlation coefficient

Value of coefficient	Relation between variables
.00 – .19	Very low relationship
.20 – .39	Low relationship
.4059	Moderate relationship
.60 – .79	High relationship
.80 - 1.00	Very High relationship

Source: Yalew Endawek (2011)

Table 4:4 below, indicates that the correlation coefficients for the relationships between effectiveness of kaizen implementation and its independent variables are positive and strong. That is a bivariate correlation analysis of the factors affecting Effectiveness of kaizen implementation was done to see the strength of the relationship and all the factors were found to be highly and significantly correlated with the dependent variable effectiveness of kaizen implementation. As it can be seen in table 4.3 a strong positive significant relationship was found between top management factor, employees perception towards implementation factor and methodologies or tools factor with effectiveness of kaizen implementation with a p-value of p <.001. However, the study showed a moderate positive and significant correlation between program coordination factors and effectiveness of kaizen implementation with a p-value of p <.001.

Table 4.4 Bivariate correlation analysis of factors affecting effectiveness of kaizen implementation.

		Top	Methodolo	Program	Effective	Perceptio
		managem	gical and	coordinat	kaizen	n towards
		ent factor	tools factor	ion	implementa	implemen
				factor	tion	tation
Тор	Pearson	1				
management	Correlation	1				
factor	Sig.					
	N	110				
Methodologie	Pearson	.886**	1			
s or tools	Correlation	.000	1			
factor	Sig.	.000				
	N	110	110			
Program	Pearson	.679**	.729**	1		
coordination	Correlation	.079	.129	1		
factor	Sig.	.000	.000			
	N	110	110	110		
Effective	Pearson	.875**	.855**	.622**	1	
kaizen	Correlation	.673	.033	.022	1	
implementatio	Sig.	.000	.000	.000		
n	N	110	110	110	110	
Perception	Pearson	.834**	.824**	.631**	.852**	1
towards	Correlation	.034	.024	.031	.032	
implementation	Sig.	.000	.000	.000	.000	
	N	110	110	110	110	110
			1 0 0 1 1	l		<u> </u>

**. Correlation is significant at the 0.01 level (2-tailed).

Source: Field survey, 2016

4.3.2 Multiple Regression Analysis of determinants of Effective kaizen implementation

Correlations can be a very useful research tool but they tell us nothing about the predictive power of variables. In regression analysis we fit a predictive model to our data and use that model to predict values of the dependant variable from one or more independent variables.

In this study, multiple linear regression analysis has been carried out to show the effect between the four factors that affect effectiveness of kaizen implementation in Kadisco Paints and Adhesive Share Company. Multiple regression models should be tested by using major assumptions. We have tested the major assumptions such as linearity assumption, multi co linearity and the normality assumption as follows.

The researcher conducts a test of linearity assumption. Regression assumes that variables have a linear relationship (Berry and Feldman, 1985). There are several pieces of information that are useful to the researcher in testing this assumption: among those visual inspection of the scatter plot was used by the researcher to have information about linearity. The researcher observes the figure of linearity and there are no outliers from the regression line. This implies as the linearity assumption is satisfied (fig 4.1 in Appendix A)

The researcher also conducts a test of normality assumption, the results exhibit that the histogram in which the normal curve overlaid on it was examined to check the normality of the dependent variable effectiveness of kaizen implementation of is found normally distributed. This showed that the normality assumption is satisfied (fig 4.2 in Appendix A)

The researcher also carries out a test of homoscedasticity assumption; Homoscedasticity means that the variance of errors is the same across all levels of the independent variables. When the variance of errors differs at different values of the independent variable, heteroscedasticity is indicated. According to Berry and Feldman (1985) and Tabachnick and Fidell (1996) slight heteroscedasticity has little effect on significance tests; however, when heteroscedasticity is marked it can lead to serious distortion of findings. This assumption can be checked by visual examination of a plot of the standardized residuals (the errors) by the regression standardized predicted value. The researcher visually examines homocedasticity test and as it shows that, there is no problem of hetrocedasticty and the assumption of homocedasticty is satisfied (fig 4.1 in Appendix A). The objective of the study is to investigate the determinants for effectiveness of

kaizen implementation in Kadisco Paints and Adhesive Share Company. Multiple linear regression analysis was used to examine these factors. The dependent variable for the linear regression analysis is effectiveness of kaizen implementation of in Kadisco Paints and Adhesive Share Company. Based on table 4.5 below, the adjusted R square for this research was 0.820, which indicates 82.0% of the variation for the factor affecting effectiveness of kaizen implementation by the optimal linear combination of the independent variables tested (top management, methodologies or tools, perception towards implementation and program coordination factors). The coefficient of determination R² is 0.827. This shows that the variation in the considered factors used in the study explained 82.7% of the variation in the effectiveness of kaizen implementation. The remaining 17.3% of the variance is explained by other variables not included in this study.

Table 4.5: Model Summary for Multiple Linear Regressions

Model	R	R Square	Adjusted R Square	Std. Error of the Estimate
1	.909	.827	.820	.24259

Source: Field survey, 2016

The results of multiple linear regression in table 4.6, displayed the Omnibus test of ANOVA showed that the fitted regression model was significant with F-value (4, 109) =125.307and p-value<0.001

Table 4.6: Analysis of variance (ANOVA) of the multiple linear regression for the factors on effective implementation of kaizen in Kadisco Paints and Adhesive Share Company.

Model		Sum of Squares	df	Mean Square	F	Sig.
1	Regression	29.497	4	7.374	125.307	.000
	Residual	6.179	105	.059		
	Total	35.676	109			

Source: Field survey, 2016

The result of

multiple linear regression analysis displayed in Table 4.7, revealed that top management factor

had significantly and positively related to effectiveness of kaizen implementation with a regression coefficient (beta= 0.391), at 99 % confidence level (p<0.01). This means that higher commitment and better performance of the top management in providing the required resource, establishing systems, procedure and policy, generating culture and changing in their values and attitudes towards continuous improvement had been associated with increased in effectiveness of kaizen implementation. Similarly the better the top management monitors and measure results against the strategic objective of the company, gives feedback to employees of the company, gives reward and recognition for individuals or teams to continue their active participation and good effort, providing sufficient orientation session or training was conducted prior to kaizen implementation and sufficient on the job training was conducted about kaizen during the implementation period for the kaizen program had been associated with increased effectiveness of kaizen implementation. Similarly, the interview also supported thatthereis encouraging management support and economic constraints in implementation of kaizen. They also added that successful implementation of kaizen is dependent on how well an organization is able to manage capabilities concerning employee attitudes, misconceptions about kaizen, and ensuring sufficient participation by employees in kaizen activities.

The study also showed that the methodologies or tools factor had a significant positive relationship with effectiveness of kaizen implementation with a regression coefficient of (beta=0.294), at 99 % confidence level (p<0.01). This indicates that establishing quality circle team voluntarily, conducting meetings to solve work related problems like quality and productivity regularly, having highly disciplined and committed employees who follow and obey for the standard set, giving adequate autonomy, making an effort to gate all team members' opinion and ideas before making decisions and use of employees or teams a Plan- Do- Check-Act cycle to do their task and eliminating seven deadly wastes associated with effectiveness of kaizen implementation. Similarly using 5S to create Safe, healthy and attractive work environment, implementing of 5S to reduce the amount of time wasted in searching for files, tools and equipments had associated with effectiveness of kaizen implementation.

Moreover, the results of the study indicated that the perception of employees towards kaizen implementation factor had a significant positive relationship with effectiveness of kaizen implementation with a regression coefficient of (beta=.344), at 99 % confidence level (p<0.01). This implies that, having a positive perception on kaizen provides opportunity to participation in

decision making, improves process cycle time and productivities, brings quality products and services had increased the effectiveness of kaizen implementation. Besides, perceiving positively that kaizen creates organizational attitudes and values for change and traditional hierarchical work trends are still the obstacles for kaizen implementation had been associated with effectiveness of kaizen implementation.

Furthermore, the study showed that, the program coordination factor had a negative relationship with effectiveness of kaizen implementation. However, this relationship is not significant with 95% confidence level (p>0.05). That is continuous improvement program in the company which work with the integration of all departments and process and availability of internal coordinator had not properly implemented to support effectiveness of kaizen implementation (Table 4.7). In line with this, the interview results showed the pitfalls and difficulties are still more resistant and unsolved cases like lack of continuous follow up from the company management as it is a new philosophy. In addition, it is not widely practiced in the country level and due to this there is not benchmark Company, supporting materials, skilled and experienced experts.

Table 4.7 Multiple linear regression analysis for factors on the effective implementation of kaizen in Kadisco Paints and Adhesive Share Company.

Model	Unstand	lardized	Standardized	t	Sig.	Collinearity S	Statistics
	Coefficients		Coefficients				
	В	Std.	Beta			Tolerance	VIF
		Error					
(Constant)	.010	.188		.054	.957		
Top Management Factor	.391	.095	.396	4.137	.000	.180	5.544
Methodologies and tools factor	.294	.110	.265	2.675	.009	.168	5.936
Program coordination factor	050	.058	052	871	.386	.462	2.163
Perception towards EKI	.344	.080	.336	4.304	.000	.270	3.704

Source: Field survey, 2016

Finally, the standardized beta coefficient in table 4.7 showed the contribution that an individual factor makes to the model. As the beta weights are standardized we can compare them. Thus, the

largest influence on the effectiveness of kaizen implementation is from the top management factor with a beta value (beta= 0.396) followed by perception towards kaizen implementation factor with a beta value (beta=0.336). This implies the commitment and performance of the top management had highly impacted on effectiveness of kaizen implementation. The study also indicated positive perception that kaizen provides opportunity to participation in decision making and improves productivities of the company had impacted the effectiveness of kaizen implementation.

The interview of managers also indicated that kaizen is a low cost approach to productivity improvement for two reasons. First it does not require a huge capital investment, expensive technology or costly research and development since it seeks to use existing equipment and human resources in a more efficient and less wasteful. Second, the key goal of kaizen is to generate the internal capability of the targeted firm and to let it ultimately adjusted from the guidance of skilled kaizen experts and conduct continuous improvement by itself while a large sum of capital is not needed. However, other things, must be invested in, order to gather the benefit of kaizen. They include strong commitment by executives, long term orientation, a sense of ones, thrust and team work among all levels of personnel, and willing cooperation of workers this is as today our company assets.

The estimated multiple regression models which used to predict effectiveness of kaizen implementation from independent variables were:

EKI = 0.010 + 0.391TMF + 0.294MTF + 0.344PEKI

EKI= effective implementation of kaizen

TMF= Top management factor

MTF= Methodologies or tools factor

PEKI= Perception towards effectiveness kaizen implementation

CHAPTER FIVE

5. Summary, Conclusion and Recommendations

This chapter presents, conclusions, and recommendations of the study.

This chapter deals with summary, conclusions and recommendations of the research. Accordingly, the first part gives brief discussions of the findings of the study. The second part presents the major conclusions drawn. The last part presents potential recommendations that could be good for improvement of the effectiveness of kaizen implementation in the company and any other beneficiaries for further research.

5.1 Summary of Major Findings

The main purpose of this research project is to investigate the determinants for effectiveness of kaizen implementation in Kadisco Paints and Adhesive Share Company. To achieve this, a survey was conducted using a questionnaire with structured questions that asses' respondents' demographic information and items related to the effectiveness of implementation of kaizen in the company.

A total number of one hundred seventeen (117) staffs were selected to complete the structured questionnaire by simple randomly sampling techniques with lottery techniques by taking their names from the company. In addition, data were collected through personal interviews with 2 staff members on management members of the company. Data was collected through pre-tested survey structured questionnaires. The study employed quantitative research approach with descriptive and multiple regression methods supported by interview results.

The results of demographic information of respondents indicated that majority of the respondents (68.2%) were males, (40.9%) aged in the range of 29-39 years, (30.9%) are certificate holders, and (84.5%) of the respondents were employees.

The results of the descriptive analysis also showed that in the company top management, methodologies, program coordination or tools and perception towards kaizen implementation factors had better treatment and the effectiveness of kaizen implementation in the company was good which is above the average performance. The study indicated that top management, methodological or tools and perception towards kaizen implementation had shown a positive and significant correlation with effectiveness of kaizen implementation in the company. The findings also revealed there is moderate relationship between program coordination factors and effectiveness of kaizen implementation.

Furthermore, the findings from regression showed that top management, methodological or tools and perception towards kaizen implementation factors were found to be the determinants for effectiveness of kaizen implementation in Kadisco Paints and Adhesive Share Company. The study also confirmed that top management factor was the most important factor with the beta value 0.396 to have positive effect on effectiveness of kaizen implementation, followed by perception towards kaizen implementation factor with the beta value 0.336 and methodological or tools factor with the beta value of 0.265. The interview results also supported this However; program coordination factor was not found a determinant factor for effectiveness of kaizen implementation in the company.

5.2. Conclusions

The research investigated the determinants of effectiveness of kaizen implementation in Kadisco Paints and Adhesive Share Company. Based on the findings the following conclusions were drawn. In this study four factors were taken as independent factors, namely top management factor, methodological and tools factor, program coordination factor and perception towards kaizen implementation factor in order to determine the contribution of each factor in effectiveness of kaizen implementation in the company. The study concluded that top management, methodologies or tools and perception towards kaizen implementation factors were the most important determinants for effectiveness of kaizen implementation. But program coordination factor was not found as an important determinant for effectiveness of kaizen implementation. This was also supported by the interview results

5.3. Recommendations

Based on the conclusions of the present study, the following recommendations are forwarded to the company and other concerned bodies.

The study concluded that top management as the most important determinant for effectiveness of kaizen implementation. Thus, the company should focus on increasing the commitment and performance of the top management in generating culture of continuous improvement and providing solutions raised by employees or teams which are

- beyond their capacity, give reward and recognition for teams or employees based on their best performance and give both on the job and off the job training to make successful implementation of kaizen.
- Furthermore, methodological or tools factor was found one of the most important determinants influencing for effectiveness of kaizen implementation. Thus the company should strengthen quality circle teams and their productivity by establishing teams voluntarily with highly disciplined and committed employees, by giving adequate autonomy to teams in order to take actions when necessary. Furthermore, the company should develop a method of Plan- Do- Check-Act cycle and use 5s and waste elimination methods or tools continuously.
- ➤ Perception of employees towards kaizen implementation is the second important factor in influencing for effectiveness of kaizen implementation. So Kadisco Share Company should improve employees to develop a positive perception that implementation of kaizen on decision making, improvement process cycle time and productivities, bringing quality products and services.

REFERENCES

Armstrong, M. (2006). A Handbook of Human Resource Management Practice. London: Kogan Page.

Asayehgn Desta, (2013). Kaizen Initiatives at the Ethiopian Wonji Sugar Manufacturing Company. Sarlo Distinguished Professor of Sustainable Economic Development Dominican University of California.

Bacdayan, P. (2001) Quality improvement teams that stall due to poor project selection: an exploration of contributing factors. *Total Quality Management*, v. 12, n.5, p. 589–598.

Barrick, M. R. & Alexander, R. A. 1987. A review of Quality Circle Efficacy and the Existence of Positive-Findings Bias, Personnel *Psychology*. Pp. 579-592.

Bateman, N. (2005) Sustainability: the elusive element of process improvement. *International Journal of Operations & Production Management*, v. 25, n. 3, p. 261–276.

Bessant, J., & Francis, D., (1999). Developing strategic continuous improvement capability. *International Journal of Operations & Production Management*, v. 19, n. 11, p. 1106–1119.

Becker, Kurt H., and Snow, James, 1997, "American KAIZEN: A Perspective on American Management Theories', *Journal of Industrial Technology*.

Berry and Feldman (1985)

Bretz, R. D., Jr., Milkovich, G. T., and Read, W. (2002). The current state of performance appraisal research and practice: Concerns, directions, and implication. *Journal of Management*, 18, 321-352.

Buch, K., & Rivers, D. 2001. TQM: The role of leadership and culture. Leadership and Organizational Development

Brunet, A. P., & New, S., (2003). "Kaizen in Japan: An Empirical Study, *International Journal of Operation & Production Management*, Vol. 3, No. 12, pp. 1426-1446.

Burnes, B. 1996, *Managing Change: A Strategic Approach to Organisational Dynamics*, 2nd edn., Pitman, London

Chaudhary, R., & Yadav L. (2012).Impact of Quality Circle towards Employees & Organization, A Case Study, *IOSR Journal of Engineering*, Vol. 2, No. 10, pp.23-29.

Choo, A., Linderman, K., Schroeder, R. (2007). Method and context perspectives on learning and knowledge creation in quality management. *Journal of Operations Management*, v. 25, n. 4, p. 918–931.

Collis & Roger Hussey, (2003), *Business Research: A Practical Guide for Undergraduate and Postgraduate students*. Palgrave Macmillan (UK) HD30.4.C65 2003eb

Cummings, T.G. & Worley, C.G. 1997, *Organizational Development and Change*, South-Western College Publishing, Ohio.

: Cummings & Worley 1997; Harvey & Brown 1996; Moosbruker & Loftin 1998; O'Neill & Sohal 1997.

Czabke, J. 2007. *Lean thinking in the secondary wood products industry: challenges and benefits*. Doctoral dissertation, Oregon State University, Corvallis, OR

Das, A., Handfield, R., Calantone, R., & Ghosh, S. (2000). *A contingent view of quality management—the impact of international competition on quality. Decision Sciences*, v. 31, n. 3, p. 649–690.

Deming, W. E. (1993). *The New economics*. Cambridge: MIT Center for advanced engineering study.

Doolen, T.L., Van Aken, E.M., Farris, J.A., and Worley, J.M. (2007), —Designing Kaizen Events for Success, Proceedings of the 2007 IIE Annual Conference and Expo, Nashville, TN,

Dunphy, D.C. & Stace, D.A. 1988, 'Transformational and Coercive Strategies for Planned Organisational Change: Beyond the OD Model'. *Organization Studies*, 9(3), pp. 317-334.

EKI (June 2011): Kaizen understanding and implementation, Personal Pocket Guideline.Vol.1

Faculty of Financial Accounting Management Craiova (Amended by the researcher 2010/2014) Farris, J.,2008. *An Imperical investigation of Kaizen Event Effectiveness: Outcomes and Critical Success Factors*: PhD. Blacksburg, Virginia: Virginia polytechnic Institute and State University.

Farris, J.,2006. An Imperical investigation of Kaizen Event Effectiveness: Outcomes and Critical Success Factors: PhD. Blacksburg, Virginia: Virginia polytechnic Institute and State University.

Fermento, Altube & Gatti (2015. Farris, J.,2006 Key Factor for A Continuous improvement process, *Independent Journal of Management and Production*, Vol.4, No. 2,

Forrester, R. (2000). Capturing learning and applying knowledge: an investigation of the use of innovation teams in Japanese and American automotive firms. *Journal of Business Research*, v. 47, n. 1, p. 35–45.

French, W.L & Bell, C.H. Jr. 1995, Organizational Development: Behavioral Science

Interventions for Organizational Improvement, 5th edn, Prentice Hall, Englewood Cliffs.

GRIPS Development Forum, (2009). *Introducing kaizen in Africa*. National Graduate Institute for Policy Studies7-22-1 Roppongi, Minato-ku, Tokyo, 106-8677 Japan

GRIPS, ((December 2011). Kaizen National Movement: A study of Quality and Productivity Improvement in Asia and Africa. Japan International

Hirata, R. (2001). *Implementation of 5S in Mexico*, http://www.keisen.com, Retrieved, August 2014.

Huntzinger, J. (2002), *The roots of Lean. Training Within Industry: The origin of Kaizen*, Association for Manufacturing Excellence, 18, No. 2. pg. 9 - 22. Available on line at: http://www.tdo.org/twi/RootsofLean.pdf, viewed February 10, 2005. Imai, M. (1986). *Kaizen: the Key to Japanese Competitiveness Success*. New York: Random House Business Division.

Imai, M. (1997). *Gemba kaizen: A commonsense, low-cost approach to management*. New York: McGraw-Hill Publishing Company.

Ibid pp 782

Janakiraman, R., & Gopal, R.K. (2007). *Total Quality Management: Text and Cases*. New Delhi: Prentice-Hall of India.

Kannan, s., & Rajan, G.(2011). Organizations' support to quality circles', – A comparative study of public and private sector in India. Asian Journal of Management Research, pp. 217-227.

Khond, P., M., Devatwal, C., S., & Gorade, J. H., (2013). Quality Circle: An Approach to Solve Institutional Problems: A Case Study, Proceedings of the 2012 International Conference on Industrial Engineering and Operations Management, pp. 2100-2109, Istanbul.

Kothari (2004). Research Methodology: Methods and Techniques. New Age International (p) Mullins, (2010). Management and organizational behaviour. Ninth Edition Portsmouth UK: Laurie J.Mullins. published by Rotolito Lombada, Italy.Ltd.

Mumord, E. & Hendricks, R. 1996, 'Business Process Re-engineering RIP', *People Management*, 2(9), pp. 22-29.

Messer, and White, A.F. (2006). Employee's mood, perceptions of fairness and organizational citizenship behaviour. *Journal of Business and Psychology*,

21(1),65-82.

Osborne, Jason & Elaine W. (2002). Four assumptions of multiple regression that researchers should always test. Practical Assessment, Research & Evaluation.

Engineering Management for Applied Technology-IEEE Computer Society, Austin, TX,pp. 55-56.

Skarlicki, D.P., and Folger, R. (1997). "Retaliation in the workplace: the roles of distributive, procedural, and interactional justice", *Journal of Applied Psychology*, 82, 434-43

Spear, S. J. (2004). Learning to lead at Toyota. Harvard Business Review, v. 82, n. 5, p. 78-91.

Smither, J. W. (1998). Lessons Learned: *Research Implications For Performance Appraisal and Management*. in J.W. Smither (Ed.) Performance Appraisal. San Francisco: Jossey-Bass. Tabachnick, B. G., & Fidell, L. S. (2001). Using Multivariate Statistics (4th ed). Needham Heights, MA: Allyn and Bacon.

Terziovski, M., & Sohal, A. S. (2000). the adoption of continuous improvement and innovation strategies in Australian manufacturing firms. *Technovation*, v. 20, n. 10, p. 539–550.

Terziovski, M., Fitzpatrick, P., & O'Neill, P. (2002). Successful predictors of business process reengineering (BPR) in financial services. International Journal of Production Economics, v. 84, n. 1, p. 35–51.

Thessaloniki, (2006). kaizen definition and principle in brief: a concept and tool for employees involvement. www.michailolidis.gr

Thomas, M. 1994, 'What You Need to Know About Business Process Re-engineering' *Personnel Management*, 26(1, pp.: 28-31.

Van Aken, E. M., Farris, J. A., Glover, W. J., & Letens, G. 2010. A framework for designing, managing, and improving Kaizen event programs. International Journal of Productivity and Performance Management. 59(7): 641-667.

Vignaswaran, R. (2005). The relationship between perception of performance appraisal and Employee outcomes. Malaysia.

Voss, C., Tsikriktsis, N., & Frohlich, M. (2002). Case Research in Operations Management. International Journal of Operation and Production Management, 22(2): 195-219.

Wakhlu, B. (2007). *Total Quality: Excellence through Organization-Wide Transformation*. New Delhi: S.Chand & Company Ltd.

Wood, A. (1989). Managing employees' ideas: from where do ideas come? *Journal for Quality & Participation*, v. 26, n. 2, p. 22.

Yalew Endawek.(2011). Yemirmir Meseretawi Merhoch ena Ategebaber (Basic Reasearch Principle and Application). 3rd ed: Nigd Printing Interprais

Zaidatol,A.L., & Bagheri,A. (2009). Entrepreneurship as a center choice: An analysis of entrepreneurial self-efficiency and intention of university students. European Journal of Social science.

Appendix-A

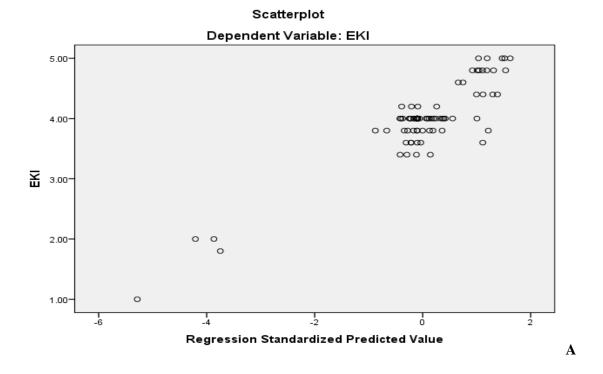
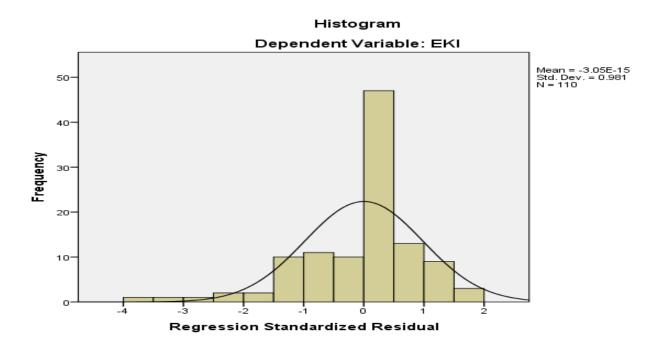


Fig 4.1. Scatter plot effective implementation of kaizen residuals versus predicted values



Appendix B: Questionnaires (English)St. Mary's University

School of Graduate Studies
A Survey Questionnaire to be filled by
Dear Respondent:
I would like to thank in advance for your cooperation, time and effort to fill this questionnaire. The purpose of this questionnaire is to study the factors that affect the effectiveness of Kaizen implementation in Kadisco Paints and Adhesive Share Company. This study is conducted in partial fulfillment of the requirements for the award of an MBA degree. The researcher assures that the information you provide will strictly be used only for research purpose and your answers will be kept confidential. Should you have any enquiries and concerns, please feel free to contact
the researcher at the following address: Email: mamizkelkay@gmail.com
Phone: 0911-44-32-19/0911-51-56-93
Section A: Demographic information
Please put a tick mark " $$ " in the provided box that best suits your answer.
 Sex Male □ Female □ Age
18−28 □ 29-39 □ 40-50 □ 51 and above □
3. Educational Level Up to 10 complete □ Certificate □ diploma □ degree □ Masters and above□

4.	Position in the company w	vork structure	
	Leader/ process owner \Box	case team leader (supervisor) \Box	ordinary employee
5.	Work experience		

 $0-2 \text{ years} \ \square$ $3-5 \text{ years} \ \square$ $6-10 \text{ years} \ \square$ $11 \text{ and above} \ \square$

Section B: question related to factors affecting effective kaizen implementation

Please put tick mark "√" the response that best suits your answer 5=strongly agree, 4=Agree, 3=Neutral, 2=Disagree, 1=strongly disagree

No	Description	Le	evel	of ag	reem	ent
		1	2	3	4	5
	Top management factor					
	In the company top management provides the required resource for the					
1	Kaizen program					
	Top management establishes systems, procedure and policy to the					
2	kaizen program.					
	The company top management themselves significantly change in their					
3	values and attitudes towards continuous improvement program					
	Top management establishes suggestion system to use suggestion of					
4	employees as feedback for kaizen					
	In the company top management generates culture of continuous					
5	improvement.					
	Top management eagerly supports and facilitates their teams.					
6						
	Top management is ready to provide solutions to problems raised by					
7	quality circle teams which are beyond their capacity.					
	Top management monitors and measure results against the strategic					
8	objective of the collage in the kaizen program					

	Top management gives feedback to employees of the company about			
9	gain result			
10	Management gives reward and recognition for individuals or teams to			
	continue their active participation and good effort.			
11	Sufficient orientation session or training was conducted prior to kaizen			
	implementation.			
12	Sufficient on the job training was conducted about kaizen during the			
	implementation period.			

		Level of agreement			nt	
No	Description					
		1	2	3	4	5
	Methodologies or tools					
	In the company quality circle team are established voluntarily and					
13	usually they are run by their internal motivation.					
	Quality circle teams regularly conducting meetings to solve work					
14	related problems like quality and productivity.					
	Quality circle teams are a collection of highly disciplined and					
15	committed employees who follow and obey for the standard set.					
	Adequate autonomy is given to quality circle teams in order to take					
16	action when necessary					
	During quality circle meeting We make an effort to gate all team					
17	members' opinion and ideas before making decisions.					
	In the company's working in quality circle enhances employees to					
18	cooperate with other employees and with managers					
	In the company's employees/teams use Plan- Do- Check-Act cycle to					
19	do their task					
	The company's employees tries to eliminate seven deadly wastes caused					
20	by over production, waiting, transportation, un necessary stock, over					

	processing, motion and a defective part.			
	5S helps to create healthy and attractive work environment			
21				
	Implementation of 5S has helped the employee to reduce the amount of			
22	time in searching for files, tools and equipments.			
	I always implement and follow all contents of 5S (sort, set in order,			
23	shine, standardize and sustain) in my work place without the			
	initiation of any body.			
	Program coordination (Team leader)			
	The continuous improvement program in the Factory work with the			
24	integration of all departments and process.			
	In the company's there is one or more qualified internal coordinator			
25	who supports activities, facilitating access to resource and providing			
	methodological advice to teams or members of the organization			

Section c: Questions related effective kaizen implementation.

No	Description of areas	Level of agreement				
		1	2	3	4	5
26	In the company's there is a continuous improvement in					
	product or service quality.					
27	In the company's productivity is continuously improved.					
28	In the company's wastes are continuously reduced during					
	kaizen implementation period.					
29	In the company's safety of working environment					
	continuously improved					
30	The satisfaction of the company's employees continuously					
	improved after implementation of kaizen.					

Section D: Questions related perception of employees towards effective kaizen implementation

Description of areas	Level of agreemen		nent		
	1	2	3	4	5
31. Kaizen provides opportunity to					
32. Over all, Kaizen improved process cycle					
time, on time delivery and floor space usage, 33. Kaizen implementation brought quality					
Products and services in terms of effectiveness. 34 Kaizen has been creating organizational					
35. The traditional hierarchical work trends					

Thank you for your cooperation!

St. Mary's University

School of Graduate Studies

Interview guiding questions for (Management)

Please write your personal opinion in spaces provided based on company kaizen implementation activity result

- 1. What were the biggest challenges during kaizen implementation in your company? If so, how did you overcome the challenge?
- 2. Which pitfalls and difficulties are still influencing your kaizen implementation today?
- 3. What were the biggest successes? What helped you to success?
- 4. What types of measurable result have you achieved?
- 5. By your view, what seemed most important during Kaizen implementation in your Company?

Thank you for your cooperation!

If you have any other comment about your experience with kaizen implementations please include them in the back of this page.

Appendix C: Questionnaires (Amharic)

ነው፡፡ ለዚህ ጥናት ወረቀት የሚሰጡት ማንኛውም መረጃ ለዚሁ ብቻ የሚያገለባል ሲሆን ከዚህ ውጭ ለማንኛውም አገልባሎት አይውልም፡፡ ስለሆነም የሚሰጡት መረጃ ሚስጥራዊነቱ የተጠበቀ ነው፡፡ ከዚህ በተረፌ በዚህ ጉዳይ ተጨጣሪ ጥያቄና ማብራሪያ ከፈለጉ

ተንቀሳቃሽ ስልክ(ሞባይል) – 0911443219 / 0911515693/

ያለምንም ቸግር በነፃነት በሚከታተሉት አድራሻዎች ሊያንኙኝ ይችላሉ፡፡

ኢሜል mamizkelkay@gmail.com

ክፍል ሀ የባል ሁኔታ መረጃ (Demographic information)

ከዚህ በታቸ ለቀረበት ጥያቄዎች '' ✓ '' ምልክት በተስማሚው ቦታ ያድርጉ

1.	Pt	
(ወንድ 🗆 ሴት 🗀	
2.	እድሜ	
	18 - 28	
3.	የትምህርት ደረጃ	
እስከ	i 10ኛ ክፍል ያለው □ ሰርተፍርኬት □ ዲፕሎማ □ የመጀመሪያ ድግሪ □	<i>ሁ</i> ለተኛ ድ <i>ግሪ</i> ና ከዚያበላይ 🔲
4.	በድርጅቱ ውስጥ ያልዎት የሥራ ኃላፊነት	
	የሥራ መሪ 🔲 የክፍል ተቆጣጣሪ (ሱፐርቫይዘር) 🔲 ቡድን መሪ 🔲	ተራ ሰራተኛ 🗀
5.	በድርጅቱ ውስጥ ያገልግሎት ዘመን	
	0 - 2 gavit 3 - 5 gavit 6- 10 gavit	11 ዓመት በላይ 🔃

ለ. ከካይዘን አፈፃፀምጋር ተያያዥነት ያላቸው ዋና ዋናዎቹና ውጤታጣ ተግባራት መለኪያ ጥያቄዎች

እባኮዎት ከተስማሙበት ቁጥር ላይ '' ✓ '' ያድርጉበት

1 በጣም አልስማማም 2 አልስማማም 3 መረጃው የለኝም 4 እስማማለሁ 5 በጣም እስማማለሁ

		የተስማሙበትን ነጥብ ምልክት ያድርጉ							
	የአፈፃፀም ዝርዝር	1	2	3	4	5			
	ለካይዘን ትግበራ የከፍተኛው አመራር ድርሻ								
1.	የድርጅቱ ከፍተኛ የሥራ አመራር ለካይዘን ፕሮግራም ትግበራ ተገቢውን አቅርቦት ያቀርባል፡፡								
2.	የድርጅቱ ከፍተኛ ሥራ አመራር ለካይዘን ፕሮግራም ማስፈፀሚያ የሆነ ደንብና መመሪያ አለው፡፡								
3.	የድርጅቱ ከፍተኛ ሥራ አመራር በተካሄደው ተከታታይ የጣሻሻያ ፕሮግራም መሰረት ካይዘን ትግበራ ውስጥ ያገኘው የእሴትና አመለካከት የግንዛቤ ለውጥ ታይቷል፡፡								
4.	የድርጅቱ ከፍተኛ ሥራ አመራር ለካይዘን ትግበራ ከሰራተኛው ግብረ መልስ መለኪያ ያዘ <i>ጋ</i> ጃል፡፡								
5.	የድርጅቱ ከፍተኛ ሥራ አመራር የማያቋርጥ የሥራ ባህል ለውጥ እንዲፈጠር አድርጓል፡፡								
6.	የድርጅቱ ከፍተኛ ሥራ አመራሮች የካይዘን ተግባሪ ቡድን ድ <i>ጋ</i> ፍና እንዛ ሁኔታውን ያመቻቻል፡፡								
7.	የድርጅቱ ከፍተኛ ሥራ አመራር የጥራት ክትትል ቡድን ከአቅሙ በላይ ለሚያቀርበው ለካይዘን አፈፃፅም ችግር መሬትሔ ለመስጠት ዝግጁ ነው::								
8.	የድርጅቱ ከፍተኛ ሥራ አመራር ከድርጅቱ ስልታዊ ግብና አላጣ አኳያ የካይዘን አፈፃፀም ክትትልና ቁጥጥር ያደር <i>ጋ</i> ል								
9.	የሥራ አመራሩ ድርጅቱ ያገኛቸዉን ውጤቶች ለሰራተኛው ግብረ መልስ ይሰጣል								

የአፈፃፀም ዝርዝር	ſ	የተስማሙበትን ነጥብ ምልክት ያድርጉ							
	1	2	3	4	5				
10. የሥራ አመራሩ በግልና በቡድን ተሳትፎአቸውን ለማሳደባ ውጤታማና									
ንቁ ተስትፎ ለሚያደርጉ ሰራተኞች ሽልማትና እውቅና ይሰጣል፡፡									
11. ከካይዘን ትግበራ በፊት በቂ የግንዛቤ ስልጠና ተሰጥቷል፡፡									
12. በካይዘን ትግበራ ላይ በቂ የስራ ላይ ስልጠና ተሰጥቷል፡፡									
የአፈፃፀም ስልት(ዘይ) እና የመፈፀሚያ መሣሪያዎች									
13. የካይዘን ሬፃሚ የተደራጁት ቡድን አባላት በፈቃደኝነት ከልብ በሚ <i>መነጭ</i> ፍላንት ይንቀሳቀሳሉ፡፡									
14. የካይዘን ፈፃሚ ቡድን አካላት በመደበኛነት በመገናኘት በካይዘን ትግበራ ጋር በተያያዘ የሚገጥጣቸውን የምርታጣነትና የጥራት ችግር ለመፈታት ይጥራሉ፡፡									
15. የካይዘን ፈፃሚ ቡድን አባላት ስብሰብ ከፍተኛ የስነ ምግባር እና የቁርጠኝነት ባህሪ ለጥራት ደረ <i>ጃ መመ</i> ስረት ግዴታቸው ተዋጥተዋል፡፡									
16. የካይዘን ፈፃሚ ቡድን አባላት አስፈላጊውን እርምጃ መውሰድ እንዲያስቸላቸው በቂ ነፃነት ተሰጥቷቸዋል፡፡									
17.በካይዘን ፈፃ ሚ ቡድን ስብሰባ ወቅት ከውሳኔ በፊት									
የሁሉንም የቡድን አባላት አስተያየትና ሃሳብ									
ይሰጥበታል፡ ፡									
18. ድርጅቱ በሚያከናውነ ው በጥራት ቡድን ወስጥ መስራት									
የሰራተኞች እርስ በርሳቸውም ሆነ ከሥራ አመራር ጋር									
ያላቸውን ትብብር ያሳድጋል፡ ፡									
19.የድርጅቱ ሰራተኞች ወይም የካይዘን ፊፃሚ ቡድን									
አባላት ስራቸውን በማቀድ በመተባበር ትክክለኛነቱ									
በማረጋገጥ ወደ ሙሉ ትግበራ በመግባት ይሰራሉ፡፡									
20. የድርጅቱ ሰራተኞች ሰባት ከፍተኛ የብክነት ምክንያት									
የሆኑትን ማለትም ትርፍ ምርት ማምረት፣ በክትትል									
ማነስ የሚፈጠር ጥንቃቄ የጎደለው ማጓጓዝ፣ ተገቢ									

ያለሆነ ክምቾት፣ ምልልሶሽ (ኡደት) የበዛበት የምርት					
ሂደት ፕራት የጉደለው መለዋወጫ ምክንያት የሚከሰት					
ከፍተኛ ብክነ ቶችን <i>ያስቀራ</i> ሉ፡ ፡					
የአፈፃፀሙዝርዝር	<u> </u>	የተስማመ	 በ <i>ትን</i>	ነ ጥብ	ምልክት
	٩	የድርጉ			
			Γ		
	1	2	3	4	5
21. አምስቱ የ ''S'' መተባበር ጤና ማና ማራኪ የሥራ አካባቢ					
ለመፍጠር ያግዛል (Sorting, Ordering, Prevention,					
Standardizing, and Sustain)					
22. የአምስቱ ''S'' መተባበር ለፋይሎች ፍለጋ፤ ለመፍቻዎች					
<i>እና ለመሣሪያዎች በቀላሉ ፈልጎ ለማ</i> ማኘት ይወሰድ					
የነበረውጊዜለመቀነስ ያግዛል፡ ፡					
ለካይዘን አስተባባሪዎችና የቡድን <i>መ</i> ሪዎች					
23. ማንም አካል ሳያነሳሳኝ ሁልጊዜ አምስቱን ''S''					
ማለትም (ማጣራት ፣ ማስቀመጥ፣ ማፅዳት፣ ማደራጀትና					
ማስቀጠል) ሁሉንም አፈፃ ፀ ማቸውእከታተላለሁ፡ ፡					
24. ፋብሪካው ውስጥ ያለው የማያቋርጥ ማሻሻያ ፕሮግራም					
ከ <i>ሁ</i> ሉም <i>መ</i> ምሪያዎችና የ <i>ሥ</i> ራ ክፍሎች ጋር የተቀናጀ					
ነ ው። :					
25.ለድርጅቱ የካይዘን ከመተግበር በላይ የወስጥ አቅም					
አጠቃቀምን የካይዘን አፈፃፀም የሚያግዝ ሪሶርስ					
የ <i>ጣያመቻ</i> ች የአሰራር ስልት/ዘዴ ምክር የ <i>ጣ</i> ሰጥ አንድ					
ወይም ከአንድ በላይ የሆነ ብቃት ያለው የውስጥ					
አስተባባሪ አለው። :					
ጥያቄ ከውጤታማ አኳያ የካይዘን አፈፃ ፀም					
26.እንደ ድርጅት በምርትም ሆነ በአገልግሎት ጥራት					
የማያቋርጥ ማሻሻል አለ፡፡					

27.እንደ ድርጅት በምርታማነት የማያቋርጥ ማሻሻል					
አለ: :					
28.እንደ ድርጅት በብክነት ቅነሳ በካይዘን ትግበራ ወቅት					
የማያቋርጥ ማሻሻል አለ፡፡					
29. እንደ ድርጅት የሥራ ላይ ደህንነት የማያቋርጥ ማሻሻል					
<i>አ</i> ለ					
30.ከካይዘን ትግበራ በኋላ የድርጅቱ ሰራተኞች					
የማያቋርጥ ማሻሻል አላቸው። :					
የአፈፃፀሙዝርዝር	የተስመ	<i>የ</i> መብ ትን '	ተብ ምልክ	ት ያድር 1	þ
	1	2	3	4	5
የካይዘን ትግበራ በአ <i>ሙ</i> ለካከት ላይ የፈጠረ ውለ <i>ው</i> ጥ					
31.ካይዘን በውሳኔ አሰጣጥ ላይ ተሳትፎ እንዲኖር ዕድል					
ይሰጣል፡ ፡					
32.በአጠቃላይ የካይዘን የሥራ ኡዴት ጊዜ፣ በወቅቱ					
የማስረከቢያ ጊዜያት እንደሁም የማምረቻን አከባቢ					
ንፁህና ዋልፅ ያደርጋል፡ ፡					
33.ከወጤታማነት አኳያ የካይዘን ትግበራ የምርትና					
የአገልግሎት ጥራትን አስገኝቷል፡፡					
34.የካይዘን ትግበራ ድርጅታዊ የአመለካከት እና የእሴት					
ለወጥ እየፈጠረ ነው። :					
35. ልማዳዊውና ዕዛዊ አሰራር እስከ አሁን ድረስ ካይዘንን					
ለመተግበር እንቅፋት ናቸው: :					