

St. MARY UNIVERSITY

DETERMINANTS OF DEPOSIT MOBILIZATION:

THE CASE OF COMMERCIAL BANK OF ETHIOPIA

BY: BELAY LEMMA SGS/0575/2010 A

> December, 2019 Addis Ababa Ethiopia

St. MARY UNIVERSITY DETERMINANTS OF DEPOSIT MOBILIZATION: THE CASE OF COMMERCIAL BANK OF ETHIOPIA

A Thesis submitted to St. MARY University, school of graduate studies in the partial fulfillment of the requirements for the degree master of MBA in accounting and finance.

> BY: BELAY LEMMA SGS/0575/2010 A

Principal Advisor: SIMON T (assistant professor)

Addis Ababa Ethiopia

December, 2019

ACKNOWLEDGMENT

I am very grateful and appreciated all those helped me in the study of this paper

I would like to forward my thanks to my advisor ass. Professor simon t. for his constructive comments and guidance. Without his guidance and support, the completion of this thesis work would have not been possible.

I would like to forward my thanks also to AtoAbrtehamDesta for his unreserved advice, comment and facilitation to successfully accomplish the research work.

Moreover, I want to thank to Commercial Bank of Ethiopia, National bank of Ethiopia and ministry of finance for the willingness to provide data for the study.

DECLARATION

I declare that this thesis entitled "Determinants of deposit mobilization the case of Commercial Bank of Ethiopia" submitted for the award of Master of Business Administration –accounting and finance is my original work and has not been presented by other scholars everywhere in universities and other research institutions except wheredueackno

ACKNOWLEDGMENTI
DECLARATIONII
TABLE OF CONTENTS III
CHAPTER ONE
1. INTRODUCTION
1.1. Background to the study
1.2. Problem of Statement
1.3 Research Questions
1.4 Research Hypothesis
1.5 Objectives of the study
1.5.1 General Objective
1.5.2 Specific objective
1.5.3 Scope of the study
1.5.4 Limitation of the study
1.6significance of the study
1.7 organization of the research repor CHAPTER TWO
2. LITERATURE REVIEW
2.1 Theoretical review
2.1.1 Brief Ethiopian Banking history
2.1.2 Basic concepts of Deposit mobilization
2.1.3 Determinants of deposit mobilization of Commercial Banks- theory
2.2 Empirical Review

2.2.1 Factors Determining Commercial Bank Deposits In Ethiopia: An Empirica	l Study on
Commercial Bank of Ethiopia	14
2.2.2 Deposit determinants of Commercial Banks in Malaysia	15
2.2.4 Determinants of Commercial Bank Deposits in a Regional financial cente	r conducted in
Lebenon	16
2.2.5- Factors Affecting Deposit Mobilization in the Case Of Cbe	17
2.3 Summary of literature review	17
2.4 Conceptual Framework	19
CHAPTER THREE	
3. RESEARCH METHODOLOGY AND DESIGN	
3.1 Research design	
3.2 Target Population and sampling technique	
3.2.1 Target Population	
3.2.2 Sampling Technique	
3.3 Type of Data	
3.4 Model Specification	
3.5 Methods of data analysis	
3.6 validity and reliability of data	
CHAPTER FOUR	
4. DATAANALYSIS ANDPRESENTATION	
4.1. Descriptive Data Analysis	
4.1.1. Saving deposit of Commercial Bank of Ethiopia	

4.1.3 Inflation Rates in Ethiopia
4.1.4 Exchange Rates in Ethiopia
4.1.5 Branch expansion
4.1.6 GDP of the country
4.2. Correlation analysis
4.3. Tests of the classical linear regression model
4.3.1. Diagnostic Test
4.3.1.1. Heteroskedasticity Test
4.3.1.2. Autocorrelationtest
4.3.1.3. Normality test
4.3.1.4. Multicollinearity test
4.4. Regression Analysis and results
4.5. Hypothesis test/Discussion of the research Findings
CHAPTERFIVE
5. CONCLUSIONSAND RECOMMENDATIONS
5.1 Conclusions
5.2 Recommendations
REFERENCES
APPENDIX

LIST OF TABLES

Table 3.1: Key variables on deposit mobilization 2	0
Table4.1: Descriptive Statistics of CBE deposit growth 2	2
Table 4.2: Descriptive Statistics on deposit interest rate 2	5
Table4.3:Descriptive Statistics on Ethiopian inflation rate	6
Table4.4:Descriptive Statistics of exchange rate 2	8
Table4.5:Descriptive Statistics of CBE branch expansion	0
Table 4.6: Descriptive Statistics of GDP 3	1
Table 4.7 Correlation result 3	2
Table 4.9: Autocorrelation test of multiple regression	7
Table 4.10: Multicollinearity test using VIF	8
Table 4.11: Theregression outputof CBE deposit against independent variables	9

ABSTRACT

The study had looked at the vital part and basic current issue in Ethiopia regarding deposit mobilization by taking CBE as evidence, the main task of any commercial bank is tomobilize deposits from the people and then supply to those who are in need of the fund in the form of loan to lubricate investment and trade which in turn promote growth to an economy. This study principally aims to investigate the determinants of deposit mobilization in the case of Commercial Bank of Ethiopia. Explanatory type of research design, descriptive statistics, correlation matrix and multiple regression technique are used based on time series secondary data collected from Commercial Bank of Ethiopia, MOFED and National Bank of Ethiopia for the sample year from 1995 to 2016GC. The researcher utilized secondary sources of data, which are sourced from reports, journals, bank's publications and other reference books. The data for the study were the values of dependent and independent variables. The study had found variables that can affect privatesaving deposit of commercial banks. Five independent variables, which are saving interest rate, inflation rate, exchange rate, branch expansion and gross domestic product are regressed with the dependent variable CBE saving deposit. All these variables are tested using EVIews 9 application. The result indicates that saving deposit rate and branch expansion have statistically positive and significant effects, saving interest rate, exchange rate and inflation rate have contrary to the theoretical assumption before research, and exchange rate has inverse Commercial Bank of Ethiopia deposit mobilization (private saving deposit). relation with Finally the study had recommended what should be done to mobilize more deposits.

Key words--- commercial bank of Ethiopia total saving deposit Inflation, exchange rate, branch expansion, gross domestic product, interest rate

CHAPTER ONE

1. INTRODUCTION

1.1. Background to the study

The study had tried to see the vital part and basic current issues in Ethiopia regarding deposit mobilization since smooth and efficient flow of saving-investment process is aprerequisitefortheeconomic developmentofacountry. Deposit mobilization refers to the generation of savings from domestic resources and their allocation to socially productive investments Culpeper (2015).

As for the previous three years, in 2016 east Africa growth was the fastest on the continent at a slightly decelerating 5.5 percent the sub region's growth was driven by Ethiopia, Kenya, Rwanda and Tanzania. Public spending on the infrastructure was the main contributor of Ethiopian growth. Economic commission for Africa (2017) ineast Africa, the ration of gross domestic saving to GDP is still below the average of middle income economies and the average of the fast growing economies Economic commission for Africa (2017). So, the financial sector isworking hard to mobilize a huge amount of deposit.Financial sector is broad which consists of the banking sector and other non-banking institutions (such as insurance corporations, pension funds, brokers, public exchange and securities markets, Micro Finance Institution, etc).However, in the context of African continent, the banking industry accounts for the greater share of the financial system Sheku (2005).

AccordingtoMohammad andMahdi(2010), financialresourcesof bankingsystemarenaturallyprovidedfrompeople'sdeposit. Hence, wecansay thatdepositsare themostessentialresourceofcommercialbanks. With Ethiopia the same token, being adeveloping country needs to improve her economy and one of the means for such a strive to be successful is that she has to focus on executing (fostering) investment opportunities in the country there by replacing imports from other countries. This would be materialized only when saving more from incomes generated by the public is secured. One of the methods of deposit mobilization is collecting the money (fund) through intermediaries like commercial banks. The domestic saving mobilization for capital formation mainly dependsontheintermediary

roleofcommercial banks. Now, in our country it is the commercial bank of Ethiopia which plays a vital role in encouraging and teaching the public to save and expend less. Moreover, over the past decade, Ethiopia launched large projects to be implemented that require a lot of domestic and foreign financial resources. To assure stable financial resource to accomplish these projects, to provide and disburse credit facility to the public in need, the CBE has to make an exhaustive effort to let this possible. As a result, the government of Ethiopia gives much attention for mobilizing the domestic resource to insure sustainable fund collection.

Ethiopia has given large part of the financial resource mobilization task to Commercial bank of Ethiopia to increase the gross domestic saving to percentage of gross domestic product to fill this negative saving-investment gap for the bank is a state owned bank. Ethiopia since 2006, the integrated housing development program funded through government bonds has led to the construction of more than 396,000.00 condominium housing units of various size .the program was funded through the government bonds from commercial bank of Ethiopia amounting to 153 million dollar (\$ 153,000,000.00) by the end of 2011.(Economic commission for Africa, 2017 pp 2014).the above utterance of the commission shows that the CBE is vested a duty of collecting funds which are preconceived by the government for expenditure. If banks fail in meeting their deposit strategy (budget), they are farfetched from their success in all their business engagement.

1.2. Problem of Statement

People deposit for a variety of reasons, which is for purchase of house, emergency, school fee, health care and targeting of some big purchase in future moreover government machine conceive of spending more fund in relation to government investment projects.

More importantly, availability of bank deposits likelytocreatebetter performance tobanksaswellasthe country as a whole. Theprincipalprofit makingactivityof Commercial Banksismakingloansto its customers by mobilizing deposit from the public. If the bank has low deposit, it may have a negative impactonits performance since deposits enhance the availability of funds to satisfy the credit needs of the nation economy. Most commercial banks globally, have lacks in practices to effectively investigate and identify the determinate factors and there by mobilize the required resources in ordered to satisfy the credit demands in the economy.

In Ethiopia, 80 % of the potent society is presumed to be unbanked and the main problem could be a problem of low domestic savings being generated to facilitate the required investment. As a result, the saving-investment gap becomes huge and impedes the commercial banks in the country to attain their plan of deposit mobilization and there by affecting the country's economic growth.

Specifically when we come to Commercial Bank of Ethiopia, by harmonizing its own corporate business strategy with the country's growth and transformation plan has been continuing to mobilize the desired deposit to properly finance those grand developmental projects, infrastructures and other major projects which are believed to be vital for the nation's development. To this effect, to achieve such plan, mobilization of domestic resources by CBE is indispensable and crucialthrough instilling saving cultures in the society. Nevertheless, CBE encountered saddles or challenges to significantly reduce the gap between those investment requirements for finance and the level of deposits, though it achieves some improvements in mobilizing domestic deposit over the last few years.

Therefore, due to the existence of challenges in effectively practicing and mobilizing the required deposit resources to meet the credit needs of the country's economy and also absence of any well-done related research on this topic in CBE, the researcher has become initiated to work on it in order to examine and determine those factors which significantly affect deposit resource mobilization and there by contribute to minimize and or curb those challenges in mobilizing the desired deposit resources in the case of CBE.

1.3 Research Questions.

1.3.1. What is the effectof interest rate on deposit mobilization on commercial bank of Ethiopia?

1.3.2. What is the effect of inflation rate on deposit mobilization on commercial bank of Ethiopia?

1.3.3. What is the effect of exchange rate on deposit mobilization on commercial bank of Ethiopia?

1.3.4. What is the effect of branch expansion on deposit mobilization on commercial bank of Ethiopia?

1.3.5. What is the effect of gross domestic product on deposit mobilization on commercial bank of Ethiopia?

1.4 Research Hypothesis

The researcher conducted the study by reviewing and examining the determinants of deposit mobilization in the case of Commercial Bank of Ethiopia. So the study tried to test the following research hypothesis:

Wubitu Elias k(2012) had concluded in her research that saving interest rate has a positive effect on total saving deposit on CBE

H₁: Saving interest rate has direct positive effect on Commercial Bank of Ethiopia saving deposit. (When IR increases, SD increases and otherwise)

Mohammad and Mahdi(2010) found that inflation has negative correlation with absorbed deposits in developed countries.

H₂: Inflation rate has negative effect on Commercial Bank of Ethiopia saving deposit.

Ali Sarlak and hosseinostadi (2014) concluded in their research that the effect of exchange rate is negative

H₃: Exchange rate has negative relation with Commercial Bank of Ethiopia saving deposit.

Yahnetkahssay .H (2016) factors affecting deposit mobilization in the case of CBE: sent merry university (MBA thesis) and Wubitu Elias k(2012)Yanet and wubituconcluded in their research that branch expansion has positive effect in total saving deposit in CBE.

H₄: Branch expansion has positive effect on Commercial Bank of Ethiopia saving deposit. TewdrosHilu(as cited in mudayneway 2018 pp 21) GDP has positive effect on total saving deposit on commercial banks

H₅: GDP has positive effect on Commercial Bank of Ethiopia saving deposit.

4

1.5 Objectives of the study

1.5.1 General Objective

The general objective of the research was to examine the determinants of saving deposit in Commercial Bank of Ethiopia. The specific objective in addition to the general objective was the following listed below:

1.5.2 Specific objective

- To examine the effect of saving interest rate on Commercial Bank of Ethiopia saving deposit.
- ✤ To examine the effect of inflation rate on Commercial Bank of Ethiopia saving deposit.
- To examine the effect of branch expansion on Commercial Bank of Ethiopia saving deposit.
- To examine the effect of per capita income on Commercial Bank of Ethiopia saving deposit
- ✤ To examine the effect of exchange rate on commercial bank of Ethiopia saving deposit

1.5.3 Scope of the study

•

The study is applicable only to commercial bank of Ethiopia (state owned commercial Bank) fully comprising of all its branches and the data collected from 1996-2016 only in order to evaluate the effect of the independent variables on the dependent variable in the free economy by excluding the command economy where 1995 is the period when the new constitution is enacted following the fall of the former regime (junta). The data for 2017/18 did not include or covered in the study, since it became very difficult to acquire well organized and updated related data of the subject matter. However, most researchers usually prefer and accept the adequacy of the data for to conduct proper study using the time span specified above.

Methodologically, the study has utilized or limited to quantitative approach and the data collection process was limited only to secondary sources to acquire the relevant data to be

analyzed and infer about the phenomenon of the study. The data did not been collected from other private commercial banks in the industry, since they are using or following almost the same strategy of resources mobilization of CBE, i.e., leading strategy, and working with in the same business environments. Over and above CBE is giant bank in the county's banking industry in every parameter,

1.5.4 Limitation of the study

Owing to constraint of time, money and other factors, the study focused only on commercial bank of Ethiopia moreover some variables like management capacity, test of the community to state owned banks against the private ones, bank size, technology, level of loan granted and other relevant variables have not been embodied in the research model.

1.6 significance of the study

Made promotion about deposit benefits both the depositor and the bank. This research enables the bank to know what kind of strategies, procedures, and policies employ to increase its deposit. The findings and recommendations might also benefit other financial institutions and the government to break the challenges of deposit mobilization determinants. In addition, the study results might also initiate other researchers to conduct different research works from different perspectives, which benefit in strengthening the deposit mobilization. Finally, the study improved the researcher basic research skills.

1.7 Organization of the research report

The outline of the research report includes five chapters. Chapter one discussed about introduction of the study which includes background to the study, statement of the problem, objectives, significance, limitation and scope of the study. Chapter two outlined theoretical foundations of the study and empirical review. Chapter three was about methodology that includes research design, Sources of data and data collection techniques, data analysis methods and model specification. Chapter four display about data analysis and presentation whereas chapter five précis about conclusion and recommendation.

CHAPTER TWO

2. LITERATURE REVIEW

This chapter summarizes the theoretical and empirical review of the information obtained from different researcher who had carried out their research work in the same sphereof the study.

2.1 Theoretical review

2.1.1 Brief Ethiopian Banking history

Finance is the life blood of trade, commerce and industry. One of the major functions of the financial sector is to intermediate between lenders and borrowers by mobilizing funds using different deposit instruments and then lend it to different sectors of the economy. Therefore, one performance indicator of the financial sectors is the extent of financial deposits over time.

Commercial banks are important financial intermediaries serving the general public in any society. The other function of the financial sector is to serve as payment media, where different economic agents use the bank to conduct their payments. Commercial banks mainly depend on the funds deposited with them by the public to lend it out to others in order to earn interest income .Though presumably the government owned bank (CBE) attach interest rate on the fund it disburses, CBE now a day give priority to government projects for finance.

The agreement that was reached in 1905 between Emperor Minilik II and Mr.MaGillivray, representative of the British owned National Bank of Egypt, marked the introduction of modern banking in Ethiopia. Following the agreement, the first bank called Bank of Abyssinia was inaugurated in Feb.16, 1906 by the Emperor. After the Ethiopian-English victory over Fascist Italy, the new government established the State Bank of Ethiopia through proclamation issued in August 1942. State Bank of Ethiopia commenced full operations on 15 April 1943 with two branches and 43 staff. It served both as the Ethiopia's central bank with the power to issue bank notes and coins as the agent of the Ministry of Finance, and as the principal commercial bank in the country. In 1963, the Ethiopia government split the State Bank of Ethiopia into two banks those are the National Bank of Ethiopia (NBE) and the Commercial Bank of Ethiopia. Belay Gidey (1987) aksumite coins, currencies and banking in Ethiopia

Currently, according to the Monetary and Banking Proclamation No.83/1994 and the Licensing and Supervision of Banking Business No. 84/1994 in 1994, the Ethiopian banking sector involves the central bank of Ethiopia (the governor of all financial institutions), 3 state and 16 privately owned commercial banks. One from these banks is the Commercial Bank of Ethiopia (that is state owned).

2.1.2 Basic concepts of Deposit mobilization

There are motives to save money like to own house, provide for children's education and marriage, provide for old age, bequeath property to children and provide for emergency expenditure. Now days, the commercial banks themselves are providing a purpose for depositors –like deposit for college school future fee, for youngsters deposited by parents and others.

Deposit constitutes one of the fundamental elements on which we base our understanding of how an economy works. Simply, domestic deposit offers the assets for the economy's investment in future production. Without deposit, the economy can't grow unless alternative sources of investment, such as foreign capital, are injected.

Deposit plays a crucial role in financial management strategies of the poor. Deposit facilities make it easier for poor clients to turn small amounts of money into 'useful lump sums', enabling them to smooth consumption and mitigate the effects of economic shocks (Rutherford, 2011).

Commercial Bank deposits are major liabilities for commercial banks .Deposits of commercial banks are assets to the depositors and liability for the commercial banks. Due to the fact that commercial banks are using this liability to lend it and ripe return on it in the form of interest, the lender uses the fund to finance its business and there by create a job. Therefore, banks will be better off if they are mobilizing more deposits. The higher the deposits, the higher will be the funds at the disposal of a bank to lend and earn profits. Therefore to maximize its profit the bank should increase its deposit. Different authorities had also mentioned deposits as a foundations up on which banks thrive and grow and unique items on a bank's balance sheet that distinguish them from other type of business organizations.

People in rural, urban and other low-income communities, although poor, can save when they are guided and encouraged. Banks like other businesses, convert savings into own capital and make ready or accessible to borrowers to generate wealth.

The core resources used in financial institutions are comprised of deposits from the private and public sector, which is one of the primaryresources of funds that would be ready for vendors in need of credit (loan) and thereby vendors (investors) create job opportunity for the public at large and influence the economy positively. Deposit services strengthen also the finances of low-income households. For this reason financial institutions have a task of attracting customers to keep deposits with them. the government banks (CBE) can easily collect funds from federal government agencies and regional states` bodies because they are made business partners (affiliated) by policy therefore the effort to attract the public which are not part of the government body is known as**Deposit mobilization effort or literally deposit mobilization**.

Bank deposit is the main source of money supply that can be mobilized to generate economic growth and wealth creation. According to the Keynesian theory of demand for money, there are three main motives why people hold money: transactions, precautionary and investment motives. In order to cater for these motives, commercial banks offer three categories of deposit facilities that are demand, savings and time deposits. So, the bank deposits are broadly classified into three types (Davinaga,2010):

.1. CURRENT ACCOUNT - Demand deposit account (current or checking account) is a non interest bearing account and is opened by Literate customers only. Demand deposit account can be opened /operated by a legal agent in the name of the principal.

2.—saving deposit – is an interest bearing deposit that CBE renders for physical and legal persons who can fulfill the banks requirement and different products are under this category like women savings, youth savings, education savings and the like with different interest payment.

3.-term deposit or fixed time deposit –is deposit at a banking institution that cannot be withdrawn for a certain term or specified period of time when the term is over, it can be withdrawn or it can be held for another term the rate at which is paid is negotiable between depositors and the bank.

2016 (commercial bank of Ethiopia's customer account transaction procedure)

2.1.3Determinants of deposit mobilization of Commercial Banks- theory

An important indicator of the success and efficiency of any credit agency, which is also a 1banking institution is, the extent to which it is able to mobilize the savings of the community in the form of deposit. As practical consideration shows deposit mobilization is very difficult task. It depends up on various factors to the banking system. The effect of the selected research variables on the Commercial Banks deposits identified by the researcher sourced from articles, journals and different reports will be discussed.

One of the most effective factors for deciding to deposit in banking system is the interest rate Mohammad and Mahdi (2010). Moreover, this article shows the impact of interest rate on the performance of the banking system is to achieve the goals that are expected from the banking system. Herald and Heiko (2009) also mentioned interest as one of the determining factor for commercial banks deposits. Moreover, Mustafa and Sayera (2009) said that low deposit rates are discouraging factor for saving mobilization.

Interest rate in the banking system is held as investment cost from the investor's point of and opportunity cost from the depositor's point of view Mohammad and Mahdi(2010). Thus, capital market forces balance interest rates. In other words, the real (fair) interest rate should be determined through market forces that is, interest rate is balanced insupply and demand conditions in proportion with the inflation rate. Maghouisenejad (2008) in his study entitled" Factors affecting the increase in customer deposits in commercial bank branches in the city Rafsanjani (from customers perspective)" concluded that employees' social relationships with customers, appropriate individual features of staff, good amount of interest paid and good services.

1. Inflation

It is argued that money or debt paid at a later date may have lower purchasing power because of the persistent increase in the general prices of goods and services due to inflation. The increase in the rate of inflation could have negative impact on the deposit mobilization efforts of the banking industry as it reduces the real income of individuals (Hence, prohibiting increment or interest would be unfair to the lender as the lender is not compensated for loss of purchasing power of his money TewdrosHailu (as cited in mudayneway, 2018 pp 13). The classical belief is that, because bank assets and liabilities are expressed in monetary terms and because these assets will normally grow in line with growth in money supply, banks are relatively immune from the effects of inflation Devinaga(2010). In brief, monetary policy works by controlling the cost and availability of credit. Currently, the annual inflation rate in Ethiopia rose to 10.9 percent in January 2019 from the previous month, (trading economics model) during inflation; the Central bank can raise the cost of borrowing and reduce the credit creating capacity of commercial banks. According to Devinaga (2010), this will make borrowing more costly than before and thereby the demand for funds will be reduced. Similarly with a reduction in their credit creating capacity, the banks will be more cautious in their lending policies. Since the banks demand for fund decreases obviously the deposits will decrease. Banking system was affected by inflation in terms of deposit absorption and facilities grant Mohammad and Mahdi(2010).

In general, as interest rates are lowered, more people are able to borrow more money. The result is that consumers have more money to spend, causing the economy to grow and inflation to increase. The opposite holds true for rising interest rate with less spending, the economy slows and the inflation decreases. In this regard, we know obviously if borrowing rate decrease it amounts as saying that deposit interest rate decreases for it is the difference between the borrowing interest rate and deposit interest rate that banks assume as a profit.

If inflation increases, the purchases power of the money in the bank is reduced and it is presumed that people tend to withdraw their money and put it on goods. Therefore inflation has direct negative relation with saving deposit. The role of the CBE is (the main objective and function) are as follows; realizing price stability and ensuring the soundness of the bank system among others (therefore the CBE has asymmetric information as compared to the private banks and not equally affected by the inflation. Inflation is an increase in the average level of prices and is the rate at which money is exchanged for a good or services. Particularly, when inflation is high and unexpected, it can be very costly to an economy to cope. At the same time ,inflation generally transfersresourcesfrom lenderandsaverstoborrowers, becauseborrowerscanrepaytheirloanswithbirrthatare worthless. So at time of high inflation and low saving rate, customers withdraw their money from the bank and deposit in kind.

2. Exchange rate

Exchange rates are relative, and are expressed as a comparison of the currencies of two countries or it is the rate used to exchange one local currency withanother foreign currency and is called indirect quoting and when one foreign currency is quoted by local tender, it is called direct quoting. A weaker exchange rate to the local currency could be seen as a threat to inflation because it raises the prices of imported goods and services. So, people want to save in kind rather than deposit in bank. Ali Sarlak and HosseinOstadi (2014) cited that the effect of exchange rate was negative because when the value of cash in a bank discounted, individuals seeking stable deposit assets with fixed rates of return. Traditionally, it is all noted that when the indirect quoting is high, people tend to behave that putting their money on goods than depositing it in the banks.(birr per dollar is high people tend to put their money on goods than depositing in bank)

3.GDP

Gross domestic product is a monetary measure of the market value of all the goods and services rendered (produced) in a single specific time especially in a year (annually).(http://archives in Wikipedia.)According to natural plan commission (2019), Ethiopia`s real GDP is projected to grow by 11% in 2018/19 fiscal year. It is obvious that per capita income of a given country increases; it is probable that banks deposit increases i.e. financial analyst statethat per capita income of thesocietymattersforbanks' depositgrowth. Increased in household income is expected to increase in saving decision and the result purported in line with the expectation TEWODROS HAILU (as cited in mudayneway 2018 pp 21). Changes in real GDP or per capita income over time are often interpreted as a measure of changes in the average standard of living of a country. If households and firms desire to hold more money, deposits will increase. So, the relationship between income and deposits is positive; that is as the income of the society matters for banks' deposit growth. Therefore as society's per capita income of the society matters for banks' deposit growth. Therefore as society's per capita income of the society matters for banks' deposits.

4) Saving interest rate

Savings, according to classical economists, is a function of the rate of interest. The higher the rate of interest, the more money will be saved, since at higher interest rates people will be more willing to forgo present consumption. Based on utility maximization, the rate of interest is at the center of modern theories of consumer behavior, given the present value of lifetime resources.

However, the results of a change in the rate of return, is theoretically ambiguous because of potential offsetting substitution and income effects. For a net saver an increase in the rate of interest will have an overall effect composed of two partial effects: an income effect leading to an increase in current consumption and a substitution effect leading to a reduction in current consumption.

5. Expansion of bank branches

It is obvious from empirical knowledge that depositors prefer a bank which is adjacent to their dwelling place or working area pertained with convenience. That is why many advertising methods are linked with convenience attached with distance therefore it is logically presumed that a commercial bank with many branches will have more deposits as compared to with the one with less branches. Distance from branches did significantly affect households to save in bankTEWODROS HAILU (as cited in mudayneway2018 pp 20,). There is along runrelationship between commercial bankbranchand commercialbanksdepositstherefore deposits are positively influenced by bank branches.

2.2 Empirical Review

Henceforth, published articles are presented. These will help to see where the literature on this area is and how this study will add to the existing literature. Accordingly, the articles will be discussed below one by one.

2.2.1Factors DeterminingCommercialBankDepositsIn Ethiopia: An Empirical Study on Commercial Bank of Ethiopia

WubituElias,K(2012) had written a thesis which empirically studies the factors determining Commercial bank deposit in Ethiopia the case of Commercial Bank of Ethiopia. The study had looked at the country regarding deposit mobilization by taking CBE as evidence. The study had used both primary and secondary data. The primary data is collected by a means of interview and questionnaire. The secondary data for the study were the values of dependent and independent variables. The study had found variables that can affect the total deposit of commercial banks. Three variables are regressed with the dependent variable, i.e. total deposit, these variables include deposit rate, inflation rate and bank branches. The data for these variables were collected from commercial bank of Ethiopia, national bank ofEthiopia and central statistics authority of the sample year from 2000GC up to 2011GC. The multiple regression model technique is constructed for the dependent variable and the three independent variables. Different diagnostic tests are tested to know whether the model is valid or not, having the models valid the regression analysis and hypothesis testing is performed using EViews software.

As result of the hypothesis testing it was found that all the three variables can affect total deposit. Branch expansion had positive e and significant effect on total deposit where as deposit rate and inflation rate had positive and insignificant effect on total deposit.

2.2.2Deposit determinants of Commercial Banks in Malaysia

This article was written in 2006 G.C by Professor SudinHaron and Dr. Wan Nursofiza Wan Azmi.They assess the deposit determinants of Commercial Banks in Malaysia and empirically analyze them. Finallytheydescribetheresultofthestudy and provide their recommendations.

The study investigates the structural determinants of deposits levels of commercial banks in Malaysia. Both financial and economic variables are introduced and their long run and short run relationships examined using co-integration techniques. They consider in their analysis a number of factors that have been identified in the economic literature as potential determinants of savings. This includes rates of return or deposit interest rate, money supply and GDP. New variables namely base lending rate and composite index were introduced as a factor believed to have an influence on the level of deposits in Malaysia. Both inflation and returns on deposit are supposed to have a positive relationship but this study found otherwise. Similarly, instead of an inverse relationship, both composite index and money supply have positive sign with savings account.

The results suggest that determinants such as rates of profit of Islamic bank, rates of interest on deposits, base lending rate, Kuala lumpier composite index, consumer price index, money supply and gross domestic product have significant impact on deposits. They also find that in most cases, customers of conventional system behave in conformity with the savings behavior theories.

2.2.4DeterminantsofCommercialBankDepositsinaRegional financial center conducted in Lebenon

HeraldFingerandHeikoHesse(2009)

hadwrittenaworkingpaperwhichempiricallyexaminesthedemandforcommercialbanksdepositsinLe banon, aregionalfinancial center.Theyclassifiedthevariablesintotwo, i.e.macroandmicrolevelvariables.

Atthemacrolevel, they found that domestic factors such as economic activity, prices. and the interest differential between the Lebanese pound and the U.S. dollar are significant inexplaining deposit demand, asareexternal factorssuchasadvanced economic andfinancial conditions andvariables proxytheavailabilityoffunds fromtheGulf.Atthemicrolevel, theyfoundthatin addition, bank-spacific variables, such as the perceived riskiness of individual banks, their buffers, bearasignificantinfluenceon liquidity loan exposure, and interest margins, thedemandfordeposits. Theyhaveusedquarterlydatafrom 1993to2008. They have estimated a number of vectorerrorcorrection model (VECMs)

totakeaccountofco-integrationinthenon-

stationarytimeseries. They have collected the data for their study from 50 Lebanon banks.

Theyfoundthatboth domesticandinternational factors helpexplain deposit demand. foundthatthecoincidentindicatorfor Amongdomestic variables, they realeconomic activityinLebanon, consumerprices, andtheinterestdifferentialbetweenthelocalcurrency and the U.S. dollarmatter. Among the external variables, advanced economy economicandfinancialconditionsappearssignificant (especiallyadvanced economyindustrial production and the Goldman Sachs Risk Aversion Index), as do some variables proxytheavailabilityoffundsfromtheGulf.Whileboth domesticand externalvariablesaresignificantin explainingdepositdemand, impulseresponse functions and variance composition analyses underscore the relative importance ofthe externalvariables.Regardingbankspecificvariablestheyfoundthatthebanks' perceived riskiness (z-score), their liquidity buffers, loan exposures and interest margins all bear a significant influence on deposit growth at the bank level, controllingfordomesticandexternalmacroeconomic factors.

16

2.2.5- Factors Affecting Deposit Mobilization in the Case Of Cbe-

The researcher YanetKahssay.H(2016) factors affecting deposit mobilization in the case of CBE: sent merry university(MBA THESIS).only regarded branches found under Addis Ababa and alleged that the south ,east, north and west district arrangements embody all the bank`s branches which is not true therefore the study focuses on Addis Ababa but came to concludefor the entire country.The researcher used both quantitative and qualitative and takes the independent variables to be the per capita of the country, branch expansion of the bank, inflation of the country and loan provision .using SPSS version of software and OLS regression method came to conclusion that It is found out that per capita income growth rate, inflation rate, number of branches, and loan provision, are factors that would influence the deposit volume at 99.5% (R2) of the time. Hence, the factors are found to be influential with this study.

2.3 Summary of literature review

Studies were made under the title of factors on deposit mobilization by Yanet,K.H(2016) factors affecting deposit mobilization in the case of CBE: sent merry university(MBA THESIS) with a view to infer to all the bank's body, she only gathered data from 10 city branches and concluded the phenomenon to the entire bank and it is a rupture by the research.WubituElias,K(2012) hadwritten a thesis which empirically studies the factors determining Commercial bank deposit in Ethiopia the case of Commercial Bank of Ethiopia. The study had looked at the potential of the country regarding deposit mobilization by takingCBE asevidence.The study had used both primary and secondary data .The primarydataiscollectedbyameansofinterviewandquestionnaire.Thesecondary data for the data for the study were the values of dependent and independent variables.The study had

foundvariablesthatcan affect thetotaldeposit of commercial banks. Three variables are regressed with the dependent variable, i.e. .total deposit, these variables included epositrate, inflation rate and bank branches

Inflation has been found to exert dual influences on savings.Loayza, Schmidt-Hebbel andServen(2000)foundapositiveandsignificantrelationship betweeninflationandprivatesaving. In support to this, Ozcan et al. (2003) found that inflation has positive impactonsavings whereas

17

Mohammad andMahdi(2010) found thatinflation has negativecorrelationwithabsorbeddeposits indeveloped countries.

HeraldFingerandHeikoHesse(2009)hadwrittenaworkingpaperwhichempiricallyexaminesthedem andforcommercialbanksdepositsinLebanon, a regionalfinancial center. They found that interest rate bear a significant influence on saving deposit. In addition, Mustafa and Sayera (2009) said that low deposit rates are discouraging saving mobilization. But, according to SudinHaron and Wan Nursofiza Wan Azmi (2006), theyassess the deposit determinants of Commercial Banks in Malaysia andempiricallyanalyzethat returns on saving deposit are found negative relationship.

According to SudinHaron and Wan Nursofiza Wan Azmi (2006), gross domestic product has significant impact on deposits.

AccordingtoErna and Ekki(2004), thereisalongrunrelationshipbetween Commercial Bankbranchand commercialbanksdeposits. Moreover, Wubitu .E(2012) determinants of deposit mobilization in the case of three private banks : Addis Ababa university (MBA thesis).had also found that Branchexpansion had positiveandsignificant effect on saving deposit whereas deposit rate and inflation rate had positive and insignificant effect on total deposit.

Some other researches have been made on some private banks on the same title without addressing the peculiar nature of the CBE therefore the researcher has regarded or found it important on working (studding) on factors affecting deposit mobilization in the case of commercial bank of Ethiopia by taking only secondary data.

This study attempts to examine the determinants of saving deposit the case of Commercial Bank of Ethiopia. It is indeed very important to understand the determining factor influencing saving deposit to realize the reasons. From the theoretical and empirical study, the researcher identifies the result obtained by different researchers who had carried out their research work have controversial results in the relationship and effect of the explanatory variables on saving deposit which identified by some researchers whereas other researchers concluding these variables as insignificant and negative relationship.

2.4 Conceptual Framework

The conceptual framework shows the relationship between the five independent variables (saving interest rate, exchange rate, inflation rate, branch expansion and gross domestic product) with one dependent variable that is saving deposit.

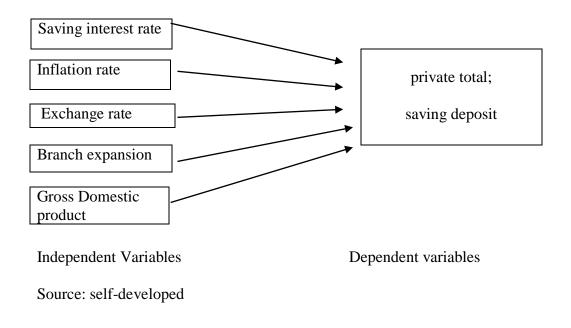


Figure 2.1

CHAPTER THREE

3. RESEARCH METHODOLOGY AND DESIGN

3.1 Research design

This research was aimed to examine the determinants of deposit mobilizationtoachievetheobjectiveof thestudy; explanatoryresearchdesign isadopted to collect data by manipulating the research variables. The researcher had utilized explanatory type of research to infer from and explain the phenomenon under the study besides, this study usedquantitativeresearchapproachto meet the stated objective of the study and to test the hypotheses.

3.2 Target Population and sampling technique

3.2.1 Target Population

The population of the study was Commercial Bank of Ethiopia having more than 75 years' experience, which purposively selected since large part of the financial resource mobilization mandate is given to CBE for the success of GTP due to a state owned bank and also covers a wider geographical area.

3.2.2 Sampling Technique

The data collected comprises of 22 years of data from commercial bank of Ethiopia, National bank of Ethiopia, and ministry of finance embodying from the year 1995 to 2016. The data for 2017/18 has not been included or data for the mention period were not embodied in the study, since it became very difficult to acquire well organized, audited and updated related data of the subject matter.

3.3 Type of Data

The researcher used only secondary source of data. Data pertained with interest rate and exchange rate were collected from national bank of Ethiopia, data pertained with branch expansion and total saving deposit were collected from commercial bank of Ethiopia, data

3.4 Model Specification

 $TachoL=\beta0+\beta1I+\beta2Br+\beta3Inf+\beta4exc+\beta5peca+\mu I$

Where:-

TachoL:- STANDS FOR TOTAL yearly SAVINGS DEPOSIT and log of the total deposit will be taken

I:-stands for saving interest rate which is set by national bank of Ethiopia and taken as it is.

BR:-yearly branch increment of the bank(the percentage change will be taken for evaluation or regression)

Inf:-refers to the yearly inflation rate of the country and will be taken as it is.

• Perca:-refers to the yearly per capita income of the country and taken as it is.

*

- EXC:-refers to exchange rate and taken as it is.
- \bullet µI:-stands for the usual disturbance term which tries to capture the unobserved factors.

Variables	Categories	Working(operational) definition
Saving deposit	Dependent	CBE saving deposit growth per year-directly
		measured by log
Saving interest rate	Independent	Annual rate Fixed by NBE-directly measured
Inflation rate	Independent	Country year average-directly measured
Exchange rate	Independent	Country year average of ETB per USD-directly
		measured
GDP	Independent	Annual real PCI of the country-directly
		measured
Branch expansion	Independent	Proxy by percentage of newly opened branches
		per year by CBE(newly opened / total branches)

Table 3.1: Key variables on deposit mobilization

Source: self-developed

3.5 Methods of data analysis

The researcher used regression using E-views software and other current softwares to interpret the data gathered, ordinary least square was used. The independent variable was regressed against the dependant variable to examine the relation between the independent variables and dependant variable. Other econometrics examinations were made to infer significant relation between the dependant variable and the independent variables like hetrosckedactisity test, multicoolinearity, autocorrelation, normality and other econometric tests.

CHAPTER FOUR

4 DATAANALYSIS ANDPRESENTATION

The chapter has five sections which are analyzed based on annualtime series data. Under the first section (section 4.1.), the descriptive statistics of the dependent and independent variables are presented then after correlation analysis undersection 4.2. Section 4.3 presents the test for the classical liner regression model/CLRM. Then, the results of the regression analysis are presented undersection 4.4. Finally; discussions for the results of the regression analysis are made undersection 4.5 based on the result displayed by using EVIEWS 9.

4.1. DescriptiveDataAnalysis

In this section, descriptive statisticsforthedependent variable, total saving deposit, and explanatory variables which are saving deposit rate, inflation rate, exchange rate, real GDP and branch expansion are involved in the regression model. Thus, minimum, maximum, mean, median and standard deviation values of these variables are analyzed.

	Ν	Minimum	Maximum	Mean	Std.
					Deviation
Deposit Growth	22	-0.86243	8.77	0.545095	1.90
Valid N (list wise)	22				

 Table4.1: Descriptive Statistics of CBEdeposit growth

Source: EViews 9outputforthetimeseriesdataof CBE deposit

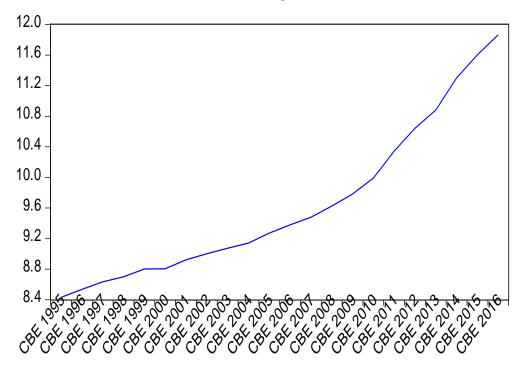
4.1.1. Saving deposit of Commercial Bankof Ethiopia

CBE mobilizes its funds from the government bodies or agencies, customer deposit and its operation profit. Thebankcollectsdepositin threeforms, i.e. demand deposit, fixed depositands aving deposit. Demand depositis non-interest bearing deposit that the bank collects mainly from the government and trader with the deal that they can with draw their moneyon demand. Fixed depositis the contract between the bank and its customers, i.e. the bank negotiates with

the customerabout the date of the withdrawal and the interest the bank should give to the depositor. The last one, saving depositis mainly the concern of the research as it is the proxy indicator of the dependent variable. The minimum interest rate on saving depositis fixed by the national bank of Ethiopia (NBE). Commercial bank soft the country can give interest above the fixed amount as a mean stocompete with each other; however the ycan't give interest less than the minimum interest rate fixed by the National bank.

As can be seen from the graph below in charter 4.1 (displayed by EVIews 9) the volume of Commercial bank of Ethiopia saving deposit increased steadily from the year 1995 to 2016.

Chart 4.1: The trend of CBE Total saving deposit growth from 1995 to2016



Source: EVIews 9outputfortimeseries data of CBE saving deposit

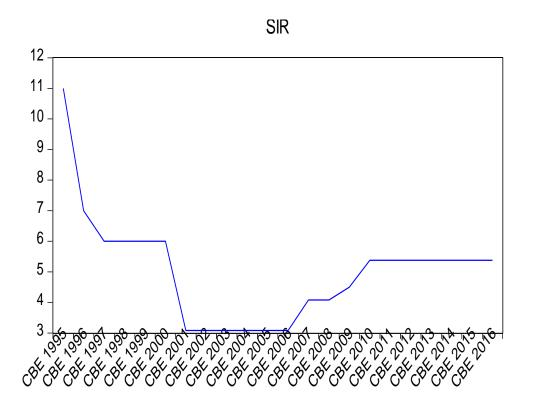
The vertical axis measures the saving deposit amount whereas the horizontal axis corresponds to the time periods. From the graph, we can understand that the saving deposit is increased every year steadily.

In this study, private saving depositofCommercial Bank of Ethiopia isthedependentvariable.Sincethe studyconcludesby taking Commercial BankofEthiopia

(CBE)asevidence,total saving deposit growth of thebankisanalyzed.Ineconometricanalysis, saving deposit growthisregressed with five independent variables namely, saving depositrate, inflation rate, exchange rate, branch expansion and real gross domestic product.The data are timeseries covering 22 years from 1995 GC to 2016 GC.

The descriptive statistics of the dependent variable, saving deposit growth of the bank, is displayed by EV iews 9 as follows. It contains the minimum value, maximum value, average value of the variable and the standard deviation of the variable.

Chart 4.2: The trend of deposit interest rate of CBE from 1995 to 2016



Source: EVIews 9 output of deposit interest rate

The vertical axis measures the deposit rate whereas the horizontal axis corresponds to the time period. From the graph, we can understand that the deposit rate in the beginning of the data observed i.e. 1995 was 11 which was the highest peak value as compared to the upcoming years but the highest frequency is 3.08 keeps constant for six years from the period 2001 up to 2006 GC.

The descriptive statistics of the dependent variable, deposit of the bank, is displayed by EV iews 9 as follows. It contains the minimum value, maximum value, average value of the variable and the standard deviation of the variable.

NMinimumMaximumMeanStd. DeviationDeposit Rate223.0811.005.031.81Valid N (list wise)224444

Table 4.2: Descriptive Statistics on deposit interest rate

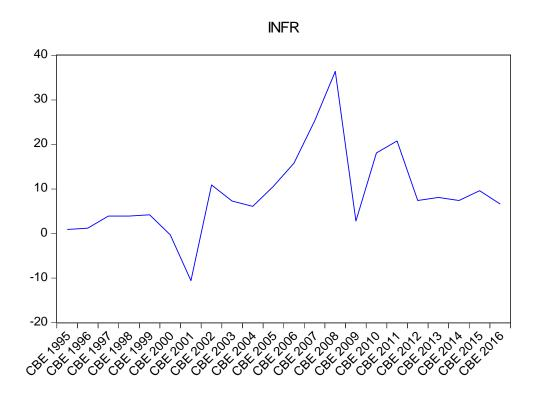
Source: EViews 9 output for the timeseries data of deposit interest rate

Thenumbers of 22 1995 observations were that cover from the to year 2016. The minimum and maximum value of one of the explanatory variable, deposit rate of the bank is 3.08 % and 11% respectively. The mean value of average deposit rate of the bank was 5.03% and the data is deviated by 1.81 % from its mean is closest to its minimum value that indicates the distribution of the data is normal. This indicates that most of the sample size of the saving deposit rate is in the range of mean (5.03) and minimum value (3.08).

4.1.3 InflationRates inEthiopia

A high rate of inflation has hindered the attainment of positive real deposit rates. The high estimates are corded with 36.4% in 2008 preceded in the year 2007 inflation rate of 25.3%.

Chart 4.3: The trend of Ethiopian inflation rate from 1995 to 2016



Source: EVIews 9outputof Ethiopian inflation rate

The vertical axis measures the average inflation rate whereas the horizontal axis corresponds to the time period. From the graph, we can understand that the inflation rate is fluctuating and reached its maximum value in the year 2008

The descriptive statistics of the independent variable, inflation rate, is displayed by EViews 9 as follows. It contains the minimum value, maximum value, average value of the variable and the standard deviation of the variable.

	Ν	Minimum	Maximum	Mean	Median	Std. Deviation
Inflation Rate	22	-10.6	36.4	8.27	7.3500	9.819
Valid N (list wise)	22					

Table4.3:DescriptiveStatistics on Ethiopian inflation rate

Source: EViews 9outputfor Ethiopian inflation rate

Thenumbers of observations were22that cover from the year 1995 to 2016. The inflation rate is regressed and its minimumandmaximum value is -10.6% and 36.4% respectively. The dataisdeviated by 9.819 % from the mean and median value of inflation rate in Ethiopia was 8.27% and 7.35% which was closer to its minimum of -10.6%. This shows that average of the data of inflation rate was closer to its minimum value so it indicates the data was normally distributed. This indicates that most of the sample size of the inflation rate is in the range of mean 8.27 and minimum value (-10.6).

4.1.4Exchange Ratesin Ethiopia

Exchange rate is one of the indicators that influence economy of a country. The incrementalinexchangeratemay also well beexplained by the power of the local tender .Low economic situation, low balance of payment i.e. when import items are greater by far than export items in a given country that would possibly lead to a low exchange rate weakening the purchasing power of the currency under question. Asthegraph belowshows,overthepast22years,this indicator reached amaximum value of 22.08 in the year 2016 and aminimum value of 6.25 in the year 1995 purporting that exchange rate is steadily increasing year after year in all the time series.

The vertical axis measures the Ethiopian exchange rate whereas the horizontal axis corresponds to the time period.

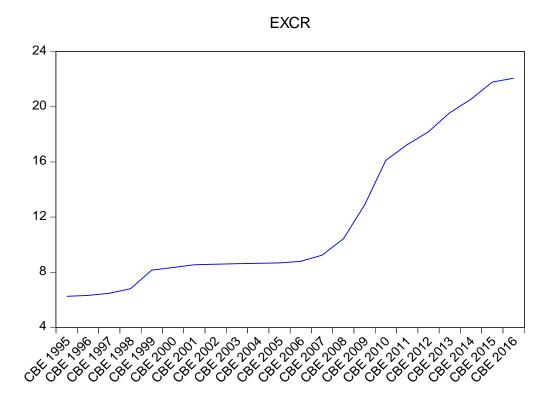


Chart 4.4: The trend of exchange rate from 1995 to 2016

Source:EvIews 9outputof exchange rate

The descriptive statistics of the independent variable, exchange rate, is displayed by EViews 9 as follows. It contains the minimum value, maximum value, average value of the variable and the standard deviation of the variable.

Table4.4:DescriptiveStatistics of exchange rate

	Ν	Minimum	Maximum	Mean	Median	Std. Deviation
Exchange Rate	22	6.25	22.08	11.923	8.735	5.523
Valid N (list wise)	22					

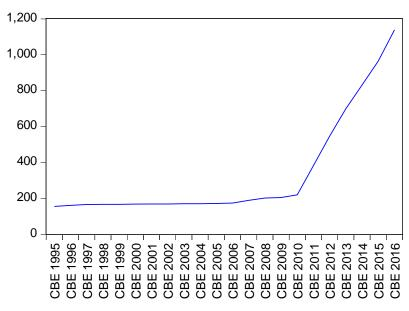
Source: EViews 9 output for exchange rate of Ethiopia

Thenumbers of observations were22that cover from the year 1995 to 2016. The minimumandmaximum value of exchange rate is 6.25 and 22.08 respectively. The dataisdeviated by 5.523 from its mean. Its mean and median value of ETB per USD per period was ETB 11.923 and 8.735 which was closer to its minimum 6.25 this shows that average of the data of exchange rate was closer to its minimum value so it signifies the data was normally distributed. This indicates that most of the sample size of the exchange rate is in the range of mean (11.92) and minimum value (6.25).

4.1.5 Branch expansion

When the number of branches of the bank expands or when a new branch is opened, which shows that the bank approaches or closes to the customer either in working place or dwelling area. So customers can deposit their money to the nearby branch due to convenience. Asthegraph belowdepictsoverthepast22years, this indicator reached amaximum number of branches 1133 in the year 2016





Source: EVIews 9outputof CBE branch expansion

The vertical axis measures the number of branches of Commercial Bank of Ethiopia whereas the horizontal axis corresponds to the time period. From the graph, we can understand that the expansion of the branch was increased at stable rate till 2010 but expand the number of branches at a surprising rate owing to the regulatory body policy of branch expansion order to CBES. (National bank of Ethiopia) from 2010 onwards, which was increased from 220 in 2010 reached in 2016 1139 branches across the country.

The descriptive statistics of the independent variable, branch expansion of the bank or newly opened branches in the year, is displayed by EVIews 9 as follows. It contains the minimum value, maximum value, average value of the variable and the standard deviation of the variable.

Table4.5:DescriptiveStatistics of CBE branch expansion

	Ν	Minimum	Maximum	Mean	Median	Std. Deviation
Branch Expansion	22	155	1139	336	173	299
Valid N (list wise)	22					

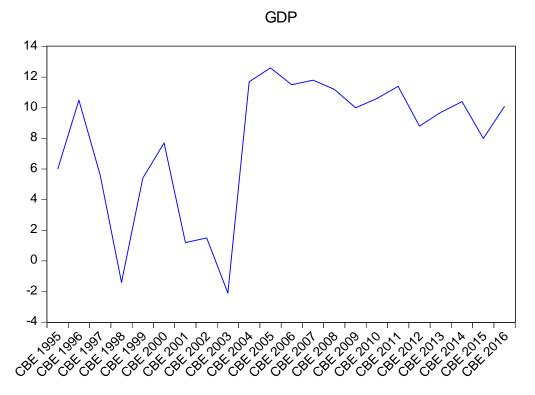
Source: EVIews 9outputfor CBE branch expansion

Thenumbers of observations were22that cover the study period. The branch expansion was used for regression and its minimumandmaximum number of newly opened branches was155and 1139 respectively. The dataisdeviated by 299 fromitsmean. The mean and median value of number of branch expansion per year was 336 and 173 branches. Owing to the NBE regulation of expansion of branches to come up 33 percent increase annually from the year 2011onwards the rate of change of branches in CBE is highly increased from 220 in 2010 to 1139 in the year 2016.

4.1.6 GDP of the country

The growth in the economy of a country is represented by GDP. As it is preconceived by the model of the research that when a given economy or GDP is moving up, the ability of the people living under the economy under question will be lifted up and this has been observed in the regression that GDP has a positive coefficient in the regression. GDP has a positive coefficient of 0.011998 i.e. 0.011998 changes in the GDP will yield to one percent change in the total saving deposit of CBE.

Chart 4.6: The trend of GDP from 1995 to 2016



Source: EVIews 9 output of real GDP of the country

The vertical axis measures the real GDP of Ethiopia whereas the horizontal axis corresponds to the time period. From the graph, we can understand that the GDP is varied but reached its maximum value in the year 2005.

ThedescriptivestatisticsoftheGDPis displayedbyEVIEWS 9, which containsminimum, maximum, averageandstandarddeviationvalue ofthevariable.

Table4.6: Descriptive Statistics of GDP

	N	Minimum	Maximum	Mean	Std. Deviation
GDP	22	-2.1	12.6	7.8	4.4
Valid N (list wise)	22				

Source: Eviews 9 output for GDP

Thenumbers of observations were22that cover the study period. The GDP was used for regression and its minimumvalue was -2.1% and in 2003 during the transition period and maximum value of GDP of the country was 12.6% in 2005. The mean value of average deposit rate of the bank was andthedataisdeviated by 4.4 from the study period.

4.2. Correlation analysis

Correlation is a way to index the degree to which two or more variables are associated with or related to each other. Themostwidely usedbi-variantcorrelationstatistics is the Pearson product-movementcoefficient, commonlycalledthePearson correlation which wasusedinthisstudy.Correlationcoefficientbetweentwovariablesrangesfrom+1(i.e.

perfectpositiverelationship)to-1 (i.e.perfectnegativerelationship).Thesamplesizeofthestudywas one column of dependent variable and 22 rows (1*22matrixes), which is 22observations or sample size. Table4.7belowshowsthecorrelationcoefficientbetweenthedependent variableandindependentvariables.

Ltsdbre	хр	sir	infr	excr	gdp	
1.000000	0.930180	0.979849	-0.093066	0.398165	0.239427	
0.930180	1.000000	0.902049	0.091489	0.239862	0.008496	
0.979849	0.902049	1.000000	-0.010581	0.362626	0.179602	
-0.093066	0.091489	-0.010581	1.000000	-0.010653	-0.249158	
0.398165	0.239862	0.362626	-0.010653	1.000000	0.461295	
0.239427	0.008496	0.179602	-0.249158	0.461295	1.000000	

Table 4.7	Correlation	result
------------------	-------------	--------

Source: EVIews 9

As Table 4.7 depicts that there is strong positive relationship between branch expansion and total saving deposit, unlike the theoretical assumption the result reveal that there is negative correlation between saving interest rate and total saving deposit. Same is true for the relationship between inflation rate and total saving deposit i.e. the theoretical assumption was that as inflation increases, total saving deposit will decline but the result purports otherwise, exchange rate is negatively

correlated as it is presupposes by the model.gdp as well is correlated with total saving deposit positively as it is conceived by the model of the research.

There is strong positive association (correlation) between Commercial Bank of Ethiopia saving deposit and saving interest rate, inflation rate, exchange rate, branch expansion and gross domestic product.

Saving interest rate (sir) had negative coefficient unlike the theoretical assumption of the model and significant relationship even at 1 percent significance level. Therefore, saving interest rate had negative relationship with Commercial bank of Ethiopia saving depositmeaning that as the saving interest rate increase, the possibility of decline in total saving deposit is presumed. In economics assumption, it is unacceptable to argue that when deposit interest rate increases, the total saving deposit will decline. However when we see the analysis results in the table above , it indicates that whenever the deposit interest rate is decreased , the total saving deposit is rising. From this we can infer that there are no better alternative or market opportunities in the external market environment to opt investment than saving. (Deposit mobilization strategy of CBE, 2016 PP 86)

Again when we look at the table above, it shows that Inflation rate (INFR) has positive coefficient estimates and significant relationship even at 1% significance level. Unlike the theoretical assumption of the model, from such analysis results we can infer that there is possibly a **precautionary savings** culture among the individuals' consumers. Meaning that there is a fear by the individuals' consumers with their given /fixed income, they could not entertain or satisfy their future basic needs due to the alarming rate of inflation / expectation Of high costs of living .Deposit mobilization strategy of CBE (2016 PP 94)

Branch expansion (BRE) had positive coefficient estimates and significant relationship even at 1% significance level. Therefore, branch expansion has statistically positive relationship with Commercial bank of Ethiopia saving deposit meaning that as the number of newly opened branches increase, the possibility of incremental of saving deposit volume is conceived. Gross domestic product (GDP) had positive coefficient estimate and significant at 5% significance level. Therefore, Gross domestic product has statistically positive and significant relationship with Commercial bank of Ethiopia saving deposit meaning that as the gross domestic product increase, the possibility of incremental of saving deposit volume is assumed.

The adjusted R square tells that 90% percent of the dependent variable is explained by independent variables taken in the model.

between inflation rate and total saving deposit i.e. the theoretical assumption was that as inflation increases, total saving deposit will decline but the result purports otherwise, exchange rate is negatively correlated as it is presupposes by the model.GDP as well is correlated with total saving deposit positively as it is conceived by the model of the research.

4.3. Tests of the classical linear regression model

In this part, theresearcherusedeconometricmodelofmultipleregression. Themodel containsone dependent variable, five independent variablesandtheerrorterm (residual).Theordinaryleastsquare (OLS) methodisusedtocomeup withtheeconometricresults to determine the number of minimum sample size and explanatory variables.Fortheteststatistics5% (0.05)significantlevel isusedwhether to accept or not the null hypothesis. The first test the researcher tests are diagnostictestsbecausetheyarethemeans to continuewiththeregression analysis if the model is valid.

4.3.1. Diagnostic Test

Before regression analysis and hypothesis testing undertaken, diagnostic testing such as heteroskedasticity test, autocorrelation test, non-normality test and multicollinearity are tested to know if the assumption of CLRM violated or not. Accordingly, the outputs of the tests which are displayed by EVIews 9 are interpreted.

4.3.1.1. HeteroskedasticityTest

ThetestofheteroskedasticityisatestoftheassumptionofOLSestimator which is used to check whether the standardized residual of the regression model has heteroskedasticity or not. If there is heteroskedasticity, we can't accept

model.

the

the research erus ed white test to test for heterosked a sticity. Table 4.8 shows the test

result for the assumptions under the null hypothesis of homosked a sticity.

Heteroskedasticity Test: White

F-statistic	10 42542	Prob. F(20,1)	0.2400
Obs*R-squared		Prob. Chi-Square(20)	0.3462
Scaled explained SS	21.49395	Prob. Chi-Square(20)	0.3686

Test Equation: Dependent Variable: RESID² Method: Least Squares Date: 11/12/19 Time: 10:42 Sample: 1 22 Included observations: 22

Variable	Coefficient	Std. Error	t-Statistic	Prob.
С	-1.28E+10	1.83E+10	-0.699464	0.6114
BREXP^2	-41730.39	16099.93	-2.591961	0.2344
BREXP*EXCR	5090548.	1986824.	2.562153	0.2369
BREXP*GDP	-5088497.	1828262.	-2.783242	0.2196
BREXP*INFR	-2688518.	970660.2	-2.769783	0.2206
BREXP*SIR	25415269	29232176	0.869428	0.5444
BREXP	-87041518	1.54E+08	-0.564727	0.6727
EXCR^2	-2.64E+08	97228149	-2.717540	0.2245
EXCR*GDP	1.87E+08	66604970	2.803219	0.2181
EXCR*INFR	86909184	31189764	2.786465	0.2194
EXCR*SIR	-5.66E+08	2.58E+08	-2.192092	0.2725
EXCR	5.01E+09	2.13E+09	2.345428	0.2566
GDP^2	-11236473	4136829.	-2.716205	0.2246
GDP*INFR	12228958	4707311.	2.597865	0.2339
GDP*SIR	1.13E+08	40426895	2.791124	0.2190
GDP	-1.07E+09	3.88E+08	-2.764444	0.2210
INFR^2	-6702325.	2344073.	-2.859265	0.2142
INFR*SIR	20340473	9260427.	2.196494	0.2720
INFR	-3.67E+08	1.31E+08	-2.794348	0.2188
SIR^2	-79735759	33629231	-2.371025	0.2541
SIR	3.40E+08	3.55E+09	0.095623	0.9393
R-squared	0.995227	Mean depende	ent var	90796181
Adjusted R-squared	0.899765	S.D. dependen	it var	1.79E+08
S.E. of regression	56686743	Akaike info criterion		37.36203
Sum squared resid	3.21E+15	Schwarz criteri	on	38.40348
Log likelihood	-389.9823	Hannan-Quinn	criter.	37.60736
F-statistic	10.42542	Durbin-Watson stat		3.143536
Prob(F-statistic)	0.240014			

Source: EVIews 9 output of heteroskedasticity(whitetest)

Heteroskedasticity Test: Breusch-Pagan-Godfrey

F-statistic	0.900913	Prob. F(5,16)	0.5042
Obs*R-squared	4.833090	Prob. Chi-Square(5)	0.4366
Scaled explained SS	2.604390	Prob. Chi-Square(5)	0.7607

Test Equation: Dependent Variable: RESID^2 Method: Least Squares Date: 11/16/19 Time: 10:37 Sample: 1 22 Included observations: 22

Variable	Coefficient	Std. Error	t-Statistic	Prob.
С	-0.001635	0.008739	-0.187048	0.8540
BREXP	-2.71E-05	1.62E-05	-1.673863	0.1136
EXCR	0.001142	0.000906	1.260272	0.2256
SIR	0.000441	0.001117	0.394592	0.6984
INFR	-0.000314	0.000237	-1.324342	0.2040
GDP	0.000468	0.000523	0.895182	0.3840
R-squared	0.219686	Mean depende	nt var	0.005947
Adjusted R-squared	-0.024162	S.D. dependen		0.008688
S.E. of regression	0.008792	Akaike info crit	erion	-6.402849
Sum squared resid	0.001237	Schwarz criteri	on	-6.105292
Log likelihood	76.43134	Hannan-Quinn criter.		-6.332753
F-statistic	0.900913	Durbin-Watson stat		2.466229
Prob(F-statistic)	0.504195			

As shown in the table 4.10 above, the test of autocorrelation of the residuals and several lagged value of it, Breusch-Godfrey test is used and fails to reject the null hypothesis due to the probability $chi\chi^2$ of 0.4366 is greater than 0.05. Therefore, based on these two test results we can deduce that there is no evidence for the existence of autocorrelation. Hence, we can conclude that the assumption of CLRM is not violated.

4.3.1.2. Autocorrelationtest

TheDurbin-Watson test is used to test whether there is serial correlation or not. Forfurthertestofautocorrelation, Breusch-Godfreytest is required if theautocorrelation thataredetectedby Durbin-Watson are not well defined. If DW is in the neighborhoods of 2 or equal to 2, then there is no evidence of autocorrelation. As DW moves towards 0, then evidence of positive autocorrelation and as it moves towards 4, there is evidence of negative autocorrelation. The assumption of the hypothesis is as listed below.

Ho: Thereisno serial correlation

Table 4.9: Autocorrelationtestofmultipleregression

Model Summary							
Model R R Square Adjusted R Square Std. Error of the Estimate Durbin-Wat							
1	0.997080	0.99417	0.9923157	1.034	2.27		

a. Predictors: (Constant), GDP, DEPR, INFR, BRE, EXCR

b. Dependent Variable: Total Deposit Source: EVIews 9

From the table 4.9 above, the DWtestfromtheregressionhaveavalue of 2.27whichisclosest to 2 since the value is in between 1.5 to 2.5 and closest to2thatleads ustoconcludethere is no evidence for the existence of autocorrelation. Moreover, for further detection,BGtest was used to test the autocorrelation of the residual and several lagged values of it.

4.3.1.3. Normalitytest

A normal distribution is not skewed and is defined to have a coefficient of kurtosis 3.normality test was applied to determine whether the data was well modeled by normal distribution or not, and to compute how likely an underlying random variable is to be normally distributed.

Ho:Residualsarenormallydistributed

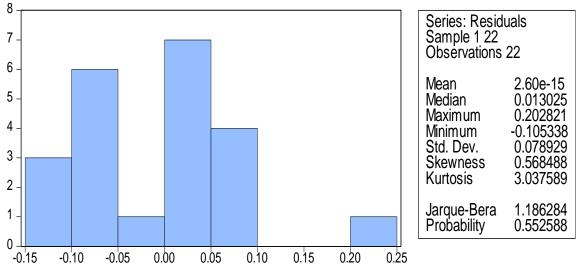


Figure: Skewness/kurtosis tests for normality

Relying on the particular statistic sample, the p-value of skewness and kurtosis 0.568488& 3.037589which shows asymmetrically normally distributed. Both skewness and kurtosis has been adjusted with two degree of freedom has a probability $\operatorname{chi} \chi^2$ of 0.7607 is greater than 0.05, So we can conclude that he data are normally distributed.

4.3.1.4. Multicollinearity test

When a particular model is affected by multicollinearity, the standard error of that estimated variable goes up. To check whether there is multicollinearity problem or not among explanatory variables; average deposit rate, inflation rate, exchange rate, branch expansion and gross domestic product included in this study, we used variance inflation factor (VIF) for multicollinearity test. The assumption of the hypothesis test is as listed below.

Ho:There is no multicollinearity problem between explanatory variables.

Variable	VIF	1/VIF
Excr	2.51	0.397853
Bre	1.97	0.506406
Gdp	1.28	0.783961
Depr	1.17	0.851270
Infers	1.07	0.932298
Mean VIF	1.60	

Table 4.10: Multicollinearity test using VIF

Source: EVIews 9 output

Source: EVIews 9

As we can see the results of the table above, theVIF's column results has shown that all the values are below 10(ten) and it indicates that there is no multi-co linearity effect between the explanatory variables.

4.4. RegressionAnalysis and results

The researcher wants to know the effect of five explanatory variables on one dependent variable by regressing using econometricsoftwarecalledEVIews9.Thedependentvariableis private saving depositof CBE(DEP) and the five explanatory variables are saving deposit interest rate (sir), inflation rate (INFR), exchange rate (EXCR), branch expansion of CBE per year (BRE) and real gross domestic product (GDP) of the country. The regression is obtained by ordinary least square method using the data of successive 22 years from the period 1995 to 2016 GC.

 Table 4.11: Theregression output of CBE deposit against independent variables

Dependent Variable: LTSD Method: Least Squares Date: 11/16/19 Time: 10:32 Sample: 1 22 Included observations: 22

Variable	Coefficient	Std. Error	t-Statistic	Prob.
С	7.994677	0.089879	88.94899	0.0000
BREXP	0.001366	0.000167	8.187174	0.0000
EXCR	0.110391	0.009320	11.84480	0.0000
SIR	-0.058291	0.011485	-5.075421	0.0001
INFR	0.008545	0.002437	3.506038	0.0029
GDP	0.011998	0.005380	2.230119	0.0404
R-squared	0.994177	Mean deper	ndent var	9.646229
Adjusted R-squared	0.992357	S.D. depend		1.034290
S.E. of regression	0.090424	Akaike info	criterion	-1.741613
Sum squared resid	0.130824	Schwarz cri	terion	-1.444056
Log likelihood	25.15774	Hannan-Quinn criter.		-1.671517
F-statistic	546.2988	Durbin-Wate	son stat	2.274342
Prob(F-statistic)	0.000000			

The Fstatistics, p value is 0.00 that is obtained by using regressionmodel and residual (error) $adjusted R^2$ value. and the Probability>*F* becomes0.000, which indicatesthesignificanceofthemodelinexplaining the determinants that influence jointly on the Commercial Bank of Ethiopia saving deposit, the independent variables are jointly significant meaning that the model was fit at 99% confidence level .The R2andAdjusted R^2 valuesare99.42% and 99.24% respectively. This shows99.24% of thevariationofthedependentvariables explained by the variation of the independent variable jointly. remaining 0.76% of the variabilityin thedependentvariableisleftunexplainedby The the explanatory variable sused in the study. This

means that the remaining 0.76% of the changes was explained by other variables which are not included in the model.

Theregressionhad22observations. The titleoftheregressionincludes the variables, coefficient, standard deviation, test statistics, probability value and confidence interval. The coefficients of independent variables are mentioned in the regression table.

Thecoefficientestimateoftheregressionshowsthatif allindependentvariables have zerobalance, the growth of saving deposit amount of the bank becomes positive, that is**7.994677**. Whenwecometo individualcoefficientamongtheexplanatoryvariables, all the independent variables with the exception of one variable i.e., sir, had positive coefficient as shown in the tableabove. The positive coefficient shows when the independent variable increases, it affects the dependent variable positively and vice versa. Whereas negative coefficient shows thedecreaseoftheindependent variablewill leadtoan increase in CBE total deposit and vice versa. The coefficient of SIR, INFR, EXCR, BREXP& GDP was -0.058291, 0.008545, 0.110391, 0.001366 and 0.011998 respectively.

Saving deposit rate (SIR) has negative coefficient and significant even at 1% probability error. So, SIR has statistically negative significant effect on CBE savingdeposit.

Inflation rate (INFR) had positive coefficient estimates and significant even at 1% significance level. Therefore, inflation rate has statistically positive significance effect on Commercial bank of Ethiopia saving deposit.

Exchange rate (EXCR) had positive coefficient estimates and significant even at 1%

41

probability error. Therefore, exchange rate has statistically positive significant effect on Commercial bank of Ethiopia savingdeposit.

The number of newly opened CBE branches (BRE) per year had positive coefficient estimates and significant at 1% significance level. Therefore, branch expansion has statistically positive significance effect on Commercial bank of Ethiopia saving deposit.

GDP had positive coefficient estimate and significant at5% probability error. Hence, Gross domestic product (GDP) has statistically positive and significant effect on Commercial bank of Ethiopia savingdeposit.

4.5. Hypothesis test/Discussion of the researchFindings

Thestudy usedfactors affecting deposit mobilization in financial institutions taking the caseofCBE andsoughttoinvestigate someofthedeterminantsof deposit mobilization. financialsavings, financial institutions Thisisnecessitatedby thefactthat with redirectsurplusfundsintodeficit and also funds receivablefromexternalsourceslike from foreigndonorsareunpredictableand fluctuating so dependence on external sources to fill the saving-investment gap is not a reliable. Commercial bank of Ethiopia mobilize its funds from the government budget(since thebank is owned by the government), fromprofitofits operationanddeposit of the people. Theresearch on the title of "determinantsof deposit the case of Commercial bank of Ethiopia"had gonethroughempiricalanalysis only on the factor that variability between different conditions i.e. private saving deposit. As a result of the regression analysis and hypothesis test results, the following are the summary of the findings.

H₁: Saving interest rate has positive effect on CBE deposit.

The hypothesis states that deposit interest rate has positive effect on CBE saving deposit. Confidence interval for SIR at 95% shows that the p value in the regression result is 0.0001 which is less than 0.05 showing that sir has effect on CBE deposit. In addition, it is significanteven at 1 % significance level. Theestimateof thecoefficientofinterestrate indicatesthata-0.058291 unitchange (decline)inthe rateofinteresteitherby marketforcesormonetary authorityregulation; it willbring about a one percentpositivechange in TSD on average.

42

H₂: Inflation rate has negative effect on CBE saving deposit.

The hypothesis states inflation rate has negative effect on CBE deposit or there is direct relationship between inflation rate and deposit. The p value of inflation rate is 0.0029 which shows that is below 0.05 which in turn purports that the inflation rate has positive effect on total saving deposit at 95 percent confidence interval but the result 0.0029 is accepted even at 99 percent confidence interval for it is less than 0.01. So inflation rate has strong relation with total saving deposit.

H₃: Exchange rate has negative effect on CBE deposit.

The hypothesisstates that exchange rate has a negative effect on CBE deposit.

The p value of the exchange rate is 0 which is less than 0.05 which shows that there is relationship between exchange rate and total saving deposit or exchange rate has negative effect on total saving deposit. Moreover, the result purports that the p value of =0 is even less than 0.01 which shows that exchange rate has effect on total saving deposit even at 99 % confidence interval which in turn reveals the exchange rate has strong effect on total saving deposit of CBE. The coefficient shows that there is direct positive relation between exchange rate and total saving deposit.

H₄: Branch expansion has positive effect on CBE deposit.

The hypothesis states that branch expansion has positive effect on total saving deposit of commercial bank of Ethiopia.

The p value of the branch expansion is 0 which is less 0.05 which shows that there is relationship between branch expansion and total saving deposit or branch expansion haspositive effect on total saving deposit.

H₅: Gross domestic product has positive effect on CBE deposit. The hypothesis states that GDP has positive effect on CBE deposit.

The p value of the GDP is 0.04 which shows the gross domestic of the country is relevant and has positive effect on total saving deposit on 95 % confidence interval and the coefficient

reveals that as GDP increases so do total saving deposit.

CHAPTERFIVE

5 CONCLUSIONSAND RECOMMENDATIONS

Thischapterdiscusses the conclusions drawn from the study and provides recommendations.

5.1 Conclusions

The main source of capital for commercial banks is deposit. Although banks can use other source of funds such as shareholders equity, profit of its operation and customer deposit. Factorswhichaffect deposit mobilizationin CBE based on the trend covering the period from 1995 to 2016are identified and included; deposit rate, inflation rate, exchange rate, branch expansion and gross domestic product. Given the summary result of econometric time series analysis and its trend, the study had concluded the following to Commercial banks by taking CBE as evidence of the study.

From the regression model and correlation matrix results concerning thestudy finds on the determinants of mobilizing CBE private saving deposits;

Branch expansion contributes a significant positive effect and strong positive relationship to private savings of CBE. Therefore, as the bank increases the number of branches, the saving volume of the bank raises.

Thetheoretical or rationale basis on interest rate was raised in the financial sector; the possibility of participants in the financial system increase thereby increasing total saving volume of same industry will be lifted. Nonetheless, the statically regression reveals that otherwise to the theoretical assumption and showed that total saving deposit and interest have inverse relation and this might be pertained with the fact that as banks reducing interest rate does not necessarily end up with the raise of total saving deposit for there could be no alternative for private savers (depositors) to invest in the market. The other rationale behind inverse relation between total saving deposit and interest rate is that people living in a developing country like Ethiopia would only care for security of funds than following and acting macroeconomic indicators

The theoretical assumption that High inflationratemay cause to lowsavings deposit because it

forces peopletoinvest cashinother assetsratherthandeposititinbanks has been refuted by regression analysis of the research there by indicating high inflation rate results in total saving deposit is not always guaranteed. From such analysis results we can infer that three is possibly a precautionary savings culture among the individuals' consumers. Meaning that there is a fear by the individuals' consumers with their given /fixed income, with a view that they might not entertain or satisfy their future basic needs due to the alarming rate of inflation (high costs of living).

Because exchange rate has strong positive association, it has a positive effect on Commercial Bank of Ethiopia saving deposit. Thus, it is better to appreciate the purchasing power of Ethiopian birr since a weaker exchange rate could be seen as a threat to inflation because it raises the prices of imported goods and services due to the purchasing power of the local tender depreciates. Otherwise, savers want to save in kind rather than deposit in bank due to the fact that the direct exchange rate is declining and what a saver saves today with local currency will have less value in the future if the direct exchange rate fall therefore savers tend to purchase import goods today with a view that the price of import goods raises in the future than save their fund.

Since gross domestic product have direct association and positive effect on CBE saving deposit, maximizing the Bank's role in national development by ensuring to channel the mobilized resources to those sectors which can boost economic growth is vital

5.2 Recommendations

Ethiopia the since 1995 has made some progress in liberalizing its economy and this has played a vital role in the opening of the financial institution to private investors and this in turn has made the competition in the sector stiff and cumbersome. Banks were obliged to develop different strategies to remain in the industry. In early times, the main parameter to evaluate banks on their success was profit made annually but when the market is open to private owners and competition gets stiff, a new strategy named by deposit strategy came to the picture and become a parameter for evaluation of a given bank as successful or failure therefore budgeting total deposit (collection) from the public and evaluating the actual performance became part and parcel of the banking industry. As discussed in other parts of the research, CBE provides funds

for the government projects and for private vendors therefore CBE is curdled responsibility from two directions this indicates the CBE has to make big strive to enable executing its responsibility.

Because GDP has a positive impact on deposit mobilization, endeavor has to be exerted to provide fund for those industries, firms, or organizations which are capable of employing many people there by alleviating unemployment and raising depositors (deposits).

Because branch expansion has positive impact on total saving deposit, endeavor has to be made to open many more branches to let depositors feel at ease, convenient and reach unbanked society there by enabling total saving deposit lifted up.

CBE is business partner and advisor to NBE as both are government owned institution, it has to play its part in controlling the direct exchange not to lift up as it happens in different times the devaluation of local currency especially without valid cause.

With regard to interest, the regression analysis reveals the fact that it is unlike the model assumption that people in the country does not scrutinize interest rates (interest payments) rather are more concerned with safety, security and bailment is there priority in depositing in banks

Inflation also holds the same result in contradicting the hypothesis therefore until time lets little attention should be given to the two factors when dealing with deposit mobilization strategy

Additional recommendation

The developmental role of Commercial Bank of Ethiopia includes, among others, financing priority sectors and supporting extensive public investment to fulfill the country GTP. To accomplish this, the bank should increase the number of branches in order to increase saving deposits.

The bank strengthen providing of credit to productive investment sectors (Manufacturing, Agriculture, hotel and tourism and Export) to enhance foreign currency earnings through mobilizing deposit

CBE should Maximizing the Bank's role in national development by ensuring that mobilized resources are channeled to those sectors which can boost economic growth.

REFERENCES

Ali Sarlak and HosseinOstadi (2014), 'Effective factors on the absorption of bank deposits in order to increase the relative share of Isfahan Sepah Bank.' International Journal of academic Research in Economics and Management Sciences, 3(4), 139-149.

CommercialBankofEthiopia (2016). Annual Report 2015/63. Addis Ababa, Ethiopia.

- DevinagaRasiah (2010). Theoretical Framework of profitability as Applied to Commercial Bank in Malaysia. European Journal of Economics, Finance and Administration Sciences, Multimedia University, Faculty of Business and Law, Melaka, Malaysia. Issue 19, pp 74-97.
- Economic Commission for Africa (2017 b).*Finance and investment: Mobilizing Resources for Financing African Union/New Partnership for Africa's Development projects.* Policy Research Paper No. 3.
- Federal NegaritGazeta of the Federal Democratic Republic of Ethiopia (FDRE, 2008), Banking Business Proclamation, Proclamation No. 592/2008, 14th Year No 57. Addis Ababa 25th August, 2008.

Natural Plan commission Ethiopian current GDP as reviewed by scholars 2017

Gujarati, D.N. (2004). 'BasicEconometrics'. McGraw-hill. NewYork.

HeraldFingerandHeikoHesse(2009)."Lebanon-DeterminantsofcommercialbanksDepositsinaRegionalFinancialCenter. "IMFWorkingpaper, WP/09/195

MohammadNamaziandMahdiSalehi(2010). *TheRoleofInflationinFinancialRepression: EvidencefromIran*. IDOSIPublications, WorldAppliedSciencesJournal, 11(6), 653-661.

- Mohammed Reza and ShahinSahraei (2013). 'Investing the relationship between over valuation of stocks and stockholders' equity and profit-smoothing in Tse cement and Automobile industries. International journal of research in Commerce and Management,4(02).
- MOFED(2016).Ministry of Finance and Economics Development Annual Report of 2015/16.Addis Ababa, Ethiopia.

UNDP Ethiopia (2017). United Nations Development program Country Economic Brief. Analysis Issue No. 1/February 2014. Ethiopia.

Wubitu,E.

(2012). 'Factors determining commercial Bank Deposit: An Empirical study on Commercial Bank Deposit: An Empirical study

YanetKahssay (2016), ` factors affecting deposit mobilization commercial bank of Ethiopia : an empirical study on commercial bank of Ethiopia `MBA thesis sentmerry university

TewdrosHailu (2018) as cited immudayneway of CBE yearly published magazine

APPENDIX

Annex 1

Bank/Year	TSD	INFR	EXCR	BREXP	SIR	GDP	TSDG
CBE 1995	4584.80	0.90	6.25	155.00	11.00	6.00	
CBE 1996	5090.20	1.20	6.32	161.00	7.00	10.50	0.110234
CBE 1997	5623.10	3.90	6.47	166.00	6.00	5.60	0.104691
CBE 1998	6000.10	3.90	6.80	167.00	6.00	-1.40	0.067045
CBE 1999	6648.80	4.20	8.15	167.00	6.00	5.40	0.108115
CBE 2000	6672.13	-0.30	8.34	168.00	6.00	7.70	0.003509
CBE 2001	7500.46	-10.60	8.54	169.00	3.08	1.20	0.124148
CBE 2002	8117.55	10.90	8.58	169.00	3.08	1.50	0.082274
CBE 2003	8727.41	7.30	8.62	170.00	3.08	-2.10	0.075129
CBE 2004	9327.98	6.10	8.65	170.00	3.08	11.70	0.068814
CBE 2005	10630.30	10.60	8.68	172.00	3.08	12.60	0.139614
CBE 2006	11841.44	15.80	8.79	174.00	3.08	11.50	0.113933
CBE 2007	13081.38	25.30	9.24	189.00	4.08	11.80	0.104712
CBE 2008	15138.93	36.40	10.42	202.00	4.08	11.20	0.157288
CBE 2009	17711.84	2.80	12.89	205.00	4.50	10.00	0.169953
CBE 2010	21816.43	18.10	16.12	220.00	5.38	10.60	0.231743
CBE 2011	31095.93	20.80	17.25	383.00	5.38	11.40	0.425345
CBE 2012	41903.05	7.40	18.19	547.00	5.38	8.80	0.347541
CBE 2013	53163.37	8.10	19.57	700.00	5.38	9.70	0.268723
CBE 2014	81040.95	7.40	20.56	832.00	5.38	10.40	0.524376
CBE 2015	109491.81	9.60	21.80	965.00	5.38	8.00	0.351068
CBE 2016	142533.13	6.60	22.08	1139.00	5.38	10.10	0.30177

Annex 2

			(in Million birr)		
Year	Fixed time deposit	Savings deposit	Demand deposit	Total deposit	
1994/95	445.50	3,649.30	5,503.50	9,598.30	
1995/96	570.50	4,584.80	6,038.20	11,193.50	
1996/97	546.70	5,090.20	7,067.90	12,704.80	
1997/98	697.50	5,623.10	9,197.50	15,518.10	
1998/99	437.30	6,000.10	8,579.50	15,016.90	
1999/00	406.20	6,648.80	9,862.00	16,917.00	
2000/01	504.00	7,494.00	9,474.00	17,472.00	
2001/02	493.00	8,138.00	9,899.00	18,530.00	
2002/03	420.00	8,745.00	10,357.00	19,522.00	
2003/04	383.00	9,347.00	12,716.00	22,446.00	
2004/05	413.00	10,653.00	14,319.00	25,385.00	
2005/06	324.00	11,870.00	15,955.00	28,149.00	
2006/07	304.60	13,111.90	19,584.10	33,000.60	
2007/08	332.50	15,185.00	21,489.13	37,006.63	
2008/09	521.00	17,761.00	25,207.00	43,489.00	
2009/10	994.00	21,886.00	31,798.00	54,678.00	
2010/11	1,565.00	31,163.00	52,071.00	84,799.00	
2011/12	7,409.76	42,087.00	70,618.75	120,115.51	
2012/13	8,790.27	53,407.10	92,240.90	154,438.27	
2013/14		810,40.95		-	
2014/2015		109,491.81			
2015/2016		142,533.13			

Deposit balance of Commercial bank of Ethiopia

Source: Commercial Bank of Ethiopia various annual report

Annex 3

Macroeconomic variables

	General		Saving Interest rate			
Year	Inflation	Exchange rate (ETB				
	(year	per USD year				
	average)	average)	Minimum	Maximum	Average	
1994/95	13.4	5.77	10	10	10	
1995/96	0.9	6.25	11	11	11	
1996/97	1.2	6.32	7	7	7	
1997/98	3.9	6.47	6	6	6	
1998/99	3.9	6.8	6	6	6	
1999/00	4.2	8.15	6	6	6	
2000/01	-0.3	8.34	6	6	6	
2001/02	-10.6	8.54	3	3.15	3.08	
2002/03	10.9	8.58	3	3.15	3.08	
2003/04	7.3	8.62	3	3.15	3.08	
2004/05	6.1	8.65	3	3.15	3.08	
2005/06	10.6	8.68	3	3.15	3.08	
2006/07	15.8	8.79	3	3.15	3.08	
2007/08	25.3	9.24	4	4.15	4.08	
2008/09	36.4	10.42	4	4.15	4.08	
2009/10	2.8	12.89	4	5	4.5	
2010/11	18.1	16.12	5	5.75	5.38	
2011/12	20.8	17.25	5	5.75	5.38	
2012/13	7.4	18.19	5	5.75	5.38	
2013/14	8.10	20.56			5.38	
2014/15	7.40	21.80			5.38	
2015/16	9.6	22.08			5.38	

Source: NBE annual Bulletin and MoFED

Annex 4

Number of branches Commercial Bank of Ethiopia every year

Year	No. of branches
1995	161
1996	165
1997	167
1998	168
1999	169
2000	169
2001	171
2002	172
2003	173
2004	173
2005	177
2006	184
2007	200
2008	205
2009	209
2010	330
2011	500
2012	608
2013	700
2014	832
2015	965
2016	1139

Source: Commercial Bank of Ethiopia various annual report